

Donor 6486

Genetic Testing Summary

Fairfax Cryobank recommends reviewing this genetic testing summary with your healthcare provider to determine suitability.

Last Updated: 02/28/23

Donor Reported Ancestry: French, Polish, English Jewish Ancestry: No

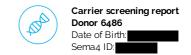
Genetic Test*	Result	Comments/Donor's Residual
		Risk**

Chromosome analysis (karyotype)	Normal male karyotype	No evidence of clinically significant chromosome abnormalities
Hemoglobin evaluation	Normal hemoglobin fractionation and MCV/MCH results	Reduced risk to be a carrier for sickle cell anemia, beta thalassemia, alpha thalassemia trait (aa/ and a-/a-) and other hemoglobinopathies
Expanded Genetic Disease Carrier Screening Panel attached- 502 diseases by gene sequencing. Personalized residual risk by gene is on attached report.	Negative for genes sequenced.	

^{*}No single test can screen for all genetic disorders. A negative screening result significantly reduces, but cannot eliminate, the risk for these conditions in a pregnancy.

^{**}Donor residual risk is the chance the donor is still a carrier after testing negative.





Patient Information

Name: Donor 6486

Date of Birth: Sema4 ID:

Client ID:

Indication: Carrier Screening

Specimen Information

Specimen Type: Blood
Date Collected: 08/08/2022
Date Received: 08/09/2022
Final Report: 08/19/2022



Expanded Carrier Screen Minus TSE (502 genes)

with Personalized Residual Risk

SUMMARY OF RESULTS AND RECOMMENDATIONS

○ Negative

Negative for all genes tested

To view a full list of genes and diseases tested please see Table 1 in this report

AR=Autosomal recessive: XL=X-linked

Recommendations

- CGG repeat analysis of *FMR1* for fragile X syndrome is not performed on males as repeat expansion of premutation alleles is not expected in the male germline.
- Individuals of Asian, African, Hispanic and Mediterranean ancestry should also be screened for hemoglobinopathies by CBC and hemoglobin electrophoresis.
- Consideration of residual risk by ethnicity after a negative carrier screen is recommended for the other diseases on the panel, especially in the case of a positive family history for a specific disorder. Please note that residual risks for X-linked diseases (including full repeat expansions for Fragile X syndrome) may not be accurate for males and the actual residual risk is likely to be lower.

Test description

This patient was tested for a panel of diseases using a combination of sequencing, targeted genotyping and copy number analysis. Please note that negative results reduce but do not eliminate the possibility that this individual is a carrier for one or more of the disorders tested. Please see Table 1 for a list of genes and diseases tested with the patient's personalized residual risk. If personalized residual risk is not provided, please see the complete residual risk table at **go.sema4.com/residualrisk**. Only variants determined to be pathogenic or likely pathogenic are reported in this carrier screening test.

Hongli Zhan, Ph.D., Director

Hongli Zhan

Laboratory Medical Consultant: George A. Diaz, M.D., Ph.D





Genes and diseases tested

The personalized residual risks listed below are specific to this individual. The complete residual risk table is available at **go.sema4.com/residualrisk**

Table 1: List of genes and diseases tested with detailed results

Alpha-Thalassemia Intellectual Disability Syndrome Alport Syndrome (COL4A3-Related) ATRX ATRX		Disease	Gene	Inheritance Pattern	Status	Detailed Summary
3-Beta-Hydroxysteroid Dehydrogenase Type II Deficiency Deficiency 2-AR Reduced Risk Personalized Residual Risk: in 3300 Deficiency 3-Methyle-rotonyl-CoA Carboxylase Deficiency McCC2 AR Reduced Risk Personalized Residual Risk: in 3400 (McCC2-Related) ARR Reduced Risk Personalized Residual Risk: in 1200 (McCC2-Related) ARR Reduced Risk Personalized Residual Risk: in 1200 (McCC2-Related) ARR Reduced Risk Personalized Residual Risk: in 1200 (McCC2-Related) ARR Reduced Risk Personalized Residual Risk: in 1200 (McCC2-Related) ARR Reduced Risk Personalized Residual Risk: in 1200 (McCC2-Related) ARR Reduced Risk Personalized Residual Risk: in 1200 (McCC2-Related) ARR Reduced Risk Personalized Residual Risk: in 1200 (McCC2-Related) ARR Reduced Risk Personalized Residual Risk: in 1200 (McCC2-Related) ARR Reduced Risk Personalized Residual Risk: in 1200 (McCC2-Related) ARR Reduced Risk Personalized Residual Risk: in 1200 (McCC2-Related) ARR Reduced Risk Personalized Residual Risk: in 1200 (McCC2-Related) ARR Reduced Risk Personalized Residual Risk: in 1200 (McCC2-Related) ARR Reduced Risk Personalized Residual Risk: in 1200 (McCC2-Related) ARR Reduced Risk Personalized Residual Risk: in 1200 (McCC2-Related) ARR Reduced Risk Personalized Residual Risk: in 1200 (McCC2-Related) ARR Reduced Risk Personalized Residual Risk: in 1200 (McCC2-Related) ARR Reduced Risk Personalized Residual Risk: in 1200 (McCC2-Related) ARR Reduced Risk Personalized Residual Risk: in 1200 (McCC2-Related) ARR Reduced Risk Personalized Residual Risk: in 1200 (McCC2-Related) ARR Reduced Risk Personalized Residual Risk: in 1200 (McCC2-Related) ARR Reduced Risk Personalized Residual Risk: in 1200 (McCC2-Related) ARR Reduced Risk Personalized Residual Risk: in 1200 (McCC2-Related) ARR Reduced Risk Personalized Residual Risk: in 1200 (McCC2-Related) ARR Reduced Risk Personalized Residual Risk: in 1200 (McCC2-Related) ARR Reduced Risk Personalized Residual Risk: in 1200 (McCC2-Related) ARR Reduced Risk Personalized Residual Risk: in 1200 (McCC2-Related) AR	Θ	Negative				
Deficiency 3-Methylcrotonyl-CoA Carboxylase Deficiency MCCC2 AR Reduced Risk Personalized Residual Risk: in 3,400 3-Methylcrotonyl-CoA Carboxylase Deficiency MCCC2 AR Reduced Risk Personalized Residual Risk: in 1,200 3-Methylcrotonyl-CoA Carboxylase Deficiency MCCC2 AR Reduced Risk Personalized Residual Risk: in 1,200 3-Methylcrotonyl-CoA Carboxylase Deficiency PFSDP1 AR Reduced Risk Personalized Residual Risk: in 1,000 6-Pyruscyl-Tetrahydroperase Deficiency PFSDP1 AR Reduced Risk Personalized Residual Risk: in 1,000 6-Pyruscyl-Tetrahydroperin Synthase Deficiency PFS AR Reduced Risk Personalized Residual Risk: in 1,000 6-Pyruscyl-Tetrahydroperin Synthase Deficiency AR Reduced Risk Personalized Residual Risk: in 1,000 Abetalipoproteinemia MTTP AR Reduced Risk Personalized Residual Risk: in 1,000 Abetalipoproteinemia MTTP AR Reduced Risk Personalized Residual Risk: in 1,000 Achromatopsia (CNG43-Related) CNG43 AR Reduced Risk Personalized Residual Risk: in 1,000 Achromatopsia (CNG43-Related) CNG43 AR Reduced Risk Personalized Residual Risk: in 1,000 Acrodermatitis Enteropathica SIC39A4 AR Reduced Risk Personalized Residual Risk: in 10,000 Acrodermatitis Enteropathica SIC39A4 AR Reduced Risk Personalized Residual Risk: in 10,000 Acyt-CoA Oxidase I Deficiency ACOXI AR Reduced Risk Personalized Residual Risk: in 10,000 Acyt-CoA Oxidase I Deficiency ACOXI AR Reduced Risk Personalized Residual Risk: in 1,000 Adms-Oliver Syndrome 4 EOGT AR Reduced Risk Personalized Residual Risk: in 1,000 Adms-Oliver Syndrome 4 Adms-Oliver Syndrome 4 ACOXI AR Reduced Risk Personalized Residual Risk: in 1,000 Adms-Oliver Syndrome 4 ACOXI AR Reduced Risk Personalized Residual Risk: in 1,000 Adms-Oliver Syndrome 4 ACOXI AR Reduced Risk Personalized Residual Risk: in 1,000 Adms-Oliver Syndrome 4 ACOXI AR Reduced Risk Personalized Residual Risk: in 1,000 ACOXI AR Reduced Risk Personalized Residual Risk: in 1,000 ACOXI AR Reduced Risk		2-Methylbutyrylglycinuria	ACADSB	AR	Reduced Risk	Personalized Residual Risk: 1 in 2,800
AR Reduced Risk Personalized Residual Risk: 1 in 1,200 3-Methylrotronyl-CoA Carboxylase Deficiency (MCCC2-Related) 3-Methylglutaconic Aciduria, Type III 0PA3 AR Reduced Risk Personalized Residual Risk: 1 in 1,500 6-Pyruoyl-Tetrahydropterin Synthase Deficiency PFS AR Reduced Risk Personalized Residual Risk: 1 in 1,500 6-Pyruoyl-Tetrahydropterin Synthase Deficiency AR Reduced Risk Personalized Residual Risk: 1 in 1,500 CD59-Mediated Hemolytic Anemia CD59 AR Reduced Risk Personalized Residual Risk: 1 in 1,500 Abetalajoproteinemia Artip Achromatopsia (CNG3-Related) Achromatopsia (CNG3-Related) CNG3-Related CNG3-R			HSD3B2	AR	Reduced Risk	Personalized Residual Risk: 1 in 3,300
### MRCC2-Aelated #### MRCC2-Aelated ####################################			MCCC1	AR	Reduced Risk	Personalized Residual Risk: 1 in 3,400
3-Phosphoglycerate Dehydrogenase Deficiency PHGDH AR Reduced Risk Personalized Residual Risk: 1 in 53000 6-Pyruvoyl-Tetrahydropterin Synthase Deficiency PTS AR Reduced Risk Personalized Residual Risk: 1 in 1800 CD59-Mediated Hemotytic Anemia CD59 AR Reduced Risk Personalized Residual Risk: 1 in 1800 Abetatipoproteinemia MTTP AR Reduced Risk Personalized Residual Risk: 1 in 1800 Achalasia-Addisonianism-Alacrimia Syndrome AAAS AR Reduced Risk Personalized Residual Risk: 1 in 1800 Achromatopsia (CN6A3-Related) CN6A3 AR Reduced Risk Personalized Residual Risk: 1 in 1800 Achromatopsia (CN6A3-Related) CN6B3 AR Reduced Risk Personalized Residual Risk: 1 in 1800 Achromatopsia (CN6B3-related) CN6B3 AR Reduced Risk Personalized Residual Risk: 1 in 1800 Achromatopsia (CN6B3-related) CN6B3 AR Reduced Risk Personalized Residual Risk: 1 in 1800 Achromatopsia (CN6B3-related) CN6B3 AR Reduced Risk Personalized Residual Risk: 1 in 1800 Achromatopsia (CN6B3-related) ACOX2 AR Reduced Risk Personalized Residual Risk: 1 in 18000 Acyt-CoA Oxidase I Deficiency ACOX2 AR Reduced Risk Personalized Residual Risk: 1 in 18000 Adams-Oliver Syndrome 4 EOGT AR Reduced Risk Personalized Residual Risk: 1 in 18000 Adams-Oliver Syndrome 4 EOGT AR Reduced Risk Personalized Residual Risk: 1 in 18000 Adrenoleukodystrophy, X-Linked ABCD1 XL Reduced Risk Personalized Residual Risk: 1 in 18000 Adrenoleukodystrophy, X-Linked ABCD1 XL Reduced Risk Personalized Residual Risk: 1 in 18000 Agammaglobulinemia BTK XL Reduced Risk Personalized Residual Risk: 1 in 180000 Alcardi-Goutieres Syndrome (RNASEFEC-RNA			MCCC2	AR	Reduced Risk	Personalized Residual Risk: 1 in 1,200
6-Pyruvoyl-Tetrahydroptorin Synthase Deficiency CD59-Mediated Hemolytic Anemia CD59 AR Reduced Risk Personalized Residual Risk: 1 in 1,800 Abctalipoproteinemia MTTP AR Reduced Risk Personalized Residual Risk: 1 in 3,200 Achalasia-Addisonianism-Alacrimia Syndrome AAAS AR Reduced Risk Personalized Residual Risk: 1 in 3,200 Achromatopsia (CNGA3-Related) CNGA3 AR Reduced Risk Personalized Residual Risk: 1 in 8,300 Achromatopsia (CNGA3-Related) CNGB3 AR Reduced Risk Personalized Residual Risk: 1 in 8,300 Achromatopsia (CNGB3-related) CNGB3 AR Reduced Risk Personalized Residual Risk: 1 in 8,000 Achromatopsia (CNGB3-related) Achromatop		3-Methylglutaconic Aciduria, Type III	OPA3	AR	Reduced Risk	Personalized Residual Risk: 1 in 50,000
Deficiency CD59 AR Reduced Risk Personalized Residual Risk: 1 in 145000 Abetatipoproteinemia MTP AR Reduced Risk Personalized Residual Risk: 1 in 3200 Achalasia-Addisonianism-Alacrimia Syndrome AAAS AR Reduced Risk Personalized Residual Risk: 1 in 3200 Achalasia-Addisonianism-Alacrimia Syndrome AAAS AR Reduced Risk Personalized Residual Risk: 1 in 300 Achromatopsia (CNGA3-Related) CNGB3 AR Reduced Risk Personalized Residual Risk: 1 in 830 Achromatopsia (CNGB3-related) CNGB3 AR Reduced Risk Personalized Residual Risk: 1 in 830 Achromatopsia (CNGB3-related) CNGB3 AR Reduced Risk Personalized Residual Risk: 1 in 8500 Acute Infantile Liver Failure TRMU AR Reduced Risk Personalized Residual Risk: 1 in 9400 Acyl-CoA Oxidase I Deficiency ACOX1 AR Reduced Risk Personalized Residual Risk: 1 in 9400 Adams-Oliver Syndrome 4 EOGT AR Reduced Risk Personalized Residual Risk: 1 in 9400 Adenosine Deaminase Deficiency ADA AR Reduced Risk Personalized Residual Risk: 1 in 9400 Adenocorticotropic Hormone Deficiency TBX1g AR Reduced Risk Personalized Residual Risk: 1 in 95000 Adenocorticotropic Hormone Deficiency TBX2g AR Reduced Risk Personalized Residual Risk: 1 in 95000 Adenocorticotropic Hormone Deficiency TBX2g AR Reduced Risk Personalized Residual Risk: 1 in 950000 Agammaglobulinemia BTK XL Reduced Risk Personalized Residual Risk: 1 in 19000 Agammaglobulinemia BTK XL Reduced Risk Personalized Residual Risk: 1 in 19000 Alcardi-Goutieres Syndrome (SAMHD1-Related) Alcardi-Goutieres Syndrome (SAMHD1-Related) Alcardi-Goutieres Syndrome (SAMHD1-Related) AR Reduced Risk Personalized Residual Risk: 1 in 10000 Alcardi-Goutieres Syndrome (TREX-Related) AR Reduced Risk Personalized Residual Risk: 1 in 10000 Alcardi-Goutieres Syndrome (SAMHD1-Related) AR Reduced Risk Personalized Residual Risk: 1 in 10000 Alcardi-Goutieres Syndrome (SAMHD1-Related) AR Reduced Risk Personalized Residual Risk: 1 in 10000 Alpha-Thalassemia Intellectual Disability Syndrome ARROW ARROW ARROW ARROW ARROW Personalized Residual Risk: 1 in 10		3-Phosphoglycerate Dehydrogenase Deficiency	PHGDH	AR	Reduced Risk	Personalized Residual Risk: 1 in 63,000
Abetalipoproteinemia MTTP AR Reduced Risk Personalized Residual Risk: 1 in 3,200 Achalasia-Addisonianism-Alacrimia Syndrome AAAS AR Reduced Risk Personalized Residual Risk: 1 in 4,500 Achromatopsia (CWGA3-Related) CNGA3 AR Reduced Risk Personalized Residual Risk: 1 in 8,00 Achromatopsia (CWGB3-related) CNGB3 AR Reduced Risk Personalized Residual Risk: 1 in 8,600 Achromatopsia (CWGB3-related) CNGB3 AR Reduced Risk Personalized Residual Risk: 1 in 12,000 Acute Infantile Liver Failure TRMU AR Reduced Risk Personalized Residual Risk: 1 in 9,400 Acyl-CoA Oxidase I Deficiency ACOX1 AR Reduced Risk Personalized Residual Risk: 1 in 3,000 Adams-Oliver Syndrome 4 EOGT AR Reduced Risk Personalized Residual Risk: 1 in 4,400 Adenosine Deaminase Deficiency ADA AR Reduced Risk Personalized Residual Risk: 1 in 4,400 Adrenocorticotropic Hormone Deficiency TBX19 AR Reduced Risk Personalized Residual Risk: 1 in 5,500 Adrenocorticotropic Hormone Deficiency TBX29 AR Reduced Risk Personalized Residual Risk: 1 in 3,5000 Agammaglobulinemia BTK XL Reduced Risk Personalized Residual Risk: 1 in 3,5000 Agammaglobulinemia BTK XL Reduced Risk Personalized Residual Risk: 1 in 3,9000 Alcardi-Goutieres Syndrome (RNASEH2C- RNASEH2C- RNASEH2C- RR Reduced Risk Personalized Residual Risk: 1 in 1,0000 Alcardi-Goutieres Syndrome (RNASEH2C- RNASEH2C- RNASEH2C- RR Reduced Risk Personalized Residual Risk: 1 in 1,0000 Alcardi-Goutieres Syndrome (TREXI-Related) SAMH02 AR Reduced Risk Personalized Residual Risk: 1 in 1,0000 Alcardi-Goutieres Syndrome (TREXI-Related) SAMH02 AR Reduced Risk Personalized Residual Risk: 1 in 1,0000 Alcardi-Goutieres Syndrome (TREXI-Related) SAMH02 AR Reduced Risk Personalized Residual Risk: 1 in 1,0000 Alpha-Mannosidosis ARAPB1 AR Reduced Risk Personalized Residual Risk: 1 in 1,0000 Alpha-Thalassemia Intellectual Disability Syndrome ARAPB1 AR Reduced Risk Personalized Residual Risk: 1 in 1,0000 Alpha-Thalassemia Intellectual Disability Syndrome (COL4A4-Related) COL4A3 AR Reduced Risk Personalized Residual			PTS	AR	Reduced Risk	Personalized Residual Risk: 1 in 1,800
Achalasia-Addisonianism-Alacrimia Syndrome AAAS AR Reduced Risk Personalized Residual Risk: 1 in 4500 Achromatopsia (CNGA3-Related) CNGB3 AR Reduced Risk Personalized Residual Risk: 1 in 830 Achromatopsia (CNGB3-related) CNGB3 AR Reduced Risk Personalized Residual Risk: 1 in 830 Achromatopsia (CNGB3-related) CNGB3 AR Reduced Risk Personalized Residual Risk: 1 in 8400 Acrodermatitis Enteropathica SLC39A4 AR Reduced Risk Personalized Residual Risk: 1 in 9400 Acute Infantile Liver Failure TRMU AR Reduced Risk Personalized Residual Risk: 1 in 9400 Adums-Oilver Syndrome 4 EOGT AR Reduced Risk Personalized Residual Risk: 1 in 9400 Adenosine Deaminase Deficiency ADA AR Reduced Risk Personalized Residual Risk: 1 in 9400 Adenosine Deaminase Deficiency ADA AR Reduced Risk Personalized Residual Risk: 1 in 9400 Adrenocorticotropic Hormone Deficiency TBX19 AR Reduced Risk Personalized Residual Risk: 1 in 9400 Adrenoleukodystrophy.X-Linked ABCD1 XL Reduced Risk Personalized Residual Risk: 1 in 94000 Agammaglobulinemia BTK XL Reduced Risk Personalized Residual Risk: 1 in 94000 Agammaglobulinemia BTK XL Reduced Risk Personalized Residual Risk: 1 in 193000 Agenesis of the Corpus Callosum FRMD44 AR Reduced Risk Personalized Residual Risk: 1 in 104000 Aicardi-Goutieres Syndrome (RNASEH2C- Related) Aicardi-Goutieres Syndrome (SAMHD1-Related) Aicardi-Goutieres Syndrome (SAMHD1-Related) Albinism, Oculocutaneous, Type III TYRP1 AR Reduced Risk Personalized Residual Risk: 1 in 13000 Alba-Thalassemia HBA1/HBA2 AR Reduced Risk Personalized Residual Risk: 1 in 1000 Alpha-Thalassemia HBA1/HBA2 AR Reduced Risk Personalized Residual Risk: 1 in 1000 Alpha-Thalassemia Alpha-Thalassemia Alpha-Thalassemia Reduced Risk Personalized Residual Risk: 1 in 1000 Alpha-Thalassemia Alpha-Thal		CD59-Mediated Hemolytic Anemia	CD59	AR	Reduced Risk	Personalized Residual Risk: 1 in 415,000
Achromatopsia (CNGA3-Related) CNGA3 AR Reduced Risk Personalized Residual Risk: 1 in 830 Achromatopsia (CNGB3-related) CNGB3 AR Reduced Risk Personalized Residual Risk: 1 in 8600 Acrodermatitis Enteropathica SLC39A4 AR Reduced Risk Personalized Residual Risk: 1 in 12000 Acute Infantile Liver Failure TRMU AR Reduced Risk Personalized Residual Risk: 1 in 19400 Acyt-CoA Oxidase I Deficiency ACOXI AR Reduced Risk Personalized Residual Risk: 1 in 39,000 Advisor-Oliver Syndrome 4 EOGT AR Reduced Risk Personalized Residual Risk: 1 in 39,000 Adenosine Dearninase Deficiency ADA AR Reduced Risk Personalized Residual Risk: 1 in 35,000 Adrenocorticotropic Hormone Deficiency TBX19 AR Reduced Risk Personalized Residual Risk: 1 in 35,000 Adrenoleukodystrophy, X-Linked ABCD1 XL Reduced Risk Personalized Residual Risk: 1 in 35,000 Agammaglobulinemia BTK XL Reduced Risk Personalized Residual Risk: 1 in 19,000 Agammaglobulinemia BTK XL Reduced Risk Personalized Residual Risk: 1 in 19,000 Agammaglobulinemia BTK XL Reduced Risk Personalized Residual Risk: 1 in 19,000 Agenesis of the Corpus Callosum FRMD4A AR Reduced Risk Personalized Residual Risk: 1 in 1393,000 Alicardi-Goutieres Syndrome (RNASEH2C- RNASEH2C Related) Alicardi-Goutieres Syndrome (SAMHD2-Related) Alicardi-Goutieres Syndrome (TREX1-Related) Albinism, Oculocutaneous, Type III TYRP1 AR Reduced Risk Personalized Residual Risk: 1 in 10,000 Alpha-Mannosidosis MAN2B1 AR Reduced Risk Personalized Residual Risk: 1 in 1000 Alpha-Thalassemia HBA1-HBA2 AR Reduced Risk Personalized Residual Risk: 1 in 10,000 Alpha-Thalassemia Intellectual Disability Syndrome Alpha-Thalassemia Reduced Risk Personalized Residual Risk: 1 in 1800		Abetalipoproteinemia	MTTP	AR	Reduced Risk	Personalized Residual Risk: 1 in 3,200
Achromatopsia (CNGB3-related) CNGB3 AR Reduced Risk Personalized Residual Risk: 1 in 1600 Acrodermatitis Enteropathica SLC39A4 AR Reduced Risk Personalized Residual Risk: 1 in 12000 Acute Infantile Liver Failure TRMU AR Reduced Risk Personalized Residual Risk: 1 in 12000 Acyt-CoA Oxidase I Deficiency ACOXI AR Reduced Risk Personalized Residual Risk: 1 in 30000 Adams-Oliver Syndrome 4 EOGT AR Reduced Risk Personalized Residual Risk: 1 in 30000 Adams-Oliver Syndrome 4 EOGT AR Reduced Risk Personalized Residual Risk: 1 in 40000 Adenosine Deaminase Deficiency ADA AR Reduced Risk Personalized Residual Risk: 1 in 40000 Adenocorticotropic Hormone Deficiency TBX19 AR Reduced Risk Personalized Residual Risk: 1 in 10000 Adenocorticotropic Hormone Deficiency TBX19 AR Reduced Risk Personalized Residual Risk: 1 in 10000 Agammaglobulinemia BTK XL Reduced Risk Personalized Residual Risk: 1 in 10000 Agammaglobulinemia BTK XL Reduced Risk Personalized Residual Risk: 1 in 10000 Aleardi-Goutieres Syndrome (RNASEH2C-RNASEH2C-RNASEH2C-Related) Aleardi-Goutieres Syndrome (SAMHD1-Related) Aleardi-Goutieres Syndrome (SAMHD1-Related) Aleardi-Goutieres Syndrome (SAMHD1-Related) Aleardi-Goutieres Syndrome (TREX1-Related) AR Reduced Risk Personalized Residual Risk: 1 in 10000 Aleardi-Goutieres Syndrome (TREX1-Related) AR		Achalasia-Addisonianism-Alacrimia Syndrome	AAAS	AR	Reduced Risk	Personalized Residual Risk: 1 in 4,500
Acrodermatitis Enteropathica SLC39A4 AR Reduced Risk Personalized Residual Risk: 1 in 12000 Acute Infantile Liver Failure TRMU AR Reduced Risk Personalized Residual Risk: 1 in 19,400 Acyl-CoA Oxidase I Deficiency ACOX1 AR Reduced Risk Personalized Residual Risk: 1 in 39,000 Adams-Oliver Syndrome 4 EOGT AR Reduced Risk Personalized Residual Risk: 1 in 44,000 Adenosine Deaminase Deficiency ADA AR Reduced Risk Personalized Residual Risk: 1 in 5,000 Adrenocorticotropic Hormone Deficiency TBX19 AR Reduced Risk Personalized Residual Risk: 1 in 35,000 Adrenoleukodystrophy, X-Linked ABCD1 XL Reduced Risk Personalized Residual Risk: 1 in 19,000 Agammaglobulinemia BTK XL Reduced Risk Personalized Residual Risk: 1 in 19,000 Agammaglobulinemia BTK XL Reduced Risk Personalized Residual Risk: 1 in 1,000 Alcard-Goutieres Syndrome (RNASEH2C- Related) RNASEH2C AR Reduced Risk Personalized Residual Risk: 1 in 1,000 Aicardi-Goutieres Syndrome (SAMHD1-Related) Alcardi-Goutieres Syndrome (SAMHD2-Related) Alcardi-Goutieres Syndrome (TREX1-Related) Alcardi-Goutieres Syndrome (TREX1-Related) TREX1 AR Reduced Risk Personalized Residual Risk: 1 in 1,000 Alcardi-Goutieres Syndrome (TREX1-Related) TREX1 AR Reduced Risk Personalized Residual Risk: 1 in 1,000 Alcardi-Goutieres Syndrome (TREX1-Related) Alpha-Mannosidosis ANADEI AR Reduced Risk Personalized Residual Risk: 1 in 1,000 Alpha-Mannosidosis AR Reduced Risk Personalized Residual Risk: 1 in 1,000 Alpha-Thalassemia Intellectual Disability ATRX XL Reduced Risk Personalized Residual Risk: 1 in 1,000 Alpha-Thalassemia Intellectual Disability Syndrome Alport Syndrome (COL4A3-Related) COL4A3 AR Reduced Risk Personalized Residual Risk: 1 in 1,000 Personalized Residual Risk: 1 in 1,000 Alpha-Thalassemia Intellectual Disability Syndrome Alport Syndrome (COL4A3-Related) COL4A3 AR Reduced Risk Personalized Residual Risk: 1 in 1,000		Achromatopsia (CNGA3-Related)	CNGA3	AR	Reduced Risk	Personalized Residual Risk: 1 in 830
Acute Infantile Liver Failture TRMU AR Reduced Risk Personalized Residual Risk: 1 in 9,400 Acyl-CoA Oxidase I Deficiency ACOX2 AR Reduced Risk Personalized Residual Risk: 1 in 39,000 Adams-Oliver Syndrome 4 EOGT AR Reduced Risk Personalized Residual Risk: 1 in 4,4000 Adenosine Deaminase Deficiency ADA AR Reduced Risk Personalized Residual Risk: 1 in 1,5000 Adrenocorticotropic Hormone Deficiency TBX19 AR Reduced Risk Personalized Residual Risk: 1 in 1,0000 Adrenoleukodystrophy, X-Linked ABCD1 XL Reduced Risk Personalized Residual Risk: 1 in 1,0000 Agammaglobulinemia BTK XL Reduced Risk Personalized Residual Risk: 1 in 1,0000 Agammaglobulinemia BTK XL Reduced Risk Personalized Residual Risk: 1 in 1,0000 Agammaglobulinemia BTK XL Reduced Risk Personalized Residual Risk: 1 in 1,0000 Agammaglobulinemia BTK XL Reduced Risk Personalized Residual Risk: 1 in 1,0000 Agammaglobulinemia Alcardi-Goutieres Syndrome (RNASEH2C- Related) Alcardi-Goutieres Syndrome (SAMHD1-Related) Alcardi-Goutieres Syndrome (SAMHD1-Related) Alcardi-Goutieres Syndrome (TREX1-Related) TREX1 AR Reduced Risk Personalized Residual Risk: 1 in 3,5000 Allohinism, Oculocutaneous, Type III TYRP1 AR Reduced Risk Personalized Residual Risk: 1 in 3,5000 Alpha-Mannosidosis MAN2B1 AR Reduced Risk Personalized Residual Risk: 1 in 1,0000 Alpha-Thalassemia HBA1/HBA2 AR Reduced Risk Personalized Residual Risk: 1 in 1,0000 Alpha-Thalassemia Intellectual Disability ATRX XL Reduced Risk Personalized Residual Risk: 1 in 1,0000 Alport Syndrome (COL4A3-Related) COL4A3 AR Reduced Risk Personalized Residual Risk: 1 in 1,0000 Alport Syndrome (COL4A3-Related) COL4A4 AR Reduced Risk Personalized Residual Risk: 1 in 1,0000		Achromatopsia (CNGB3-related)	CNGB3	AR	Reduced Risk	Personalized Residual Risk: 1 in 8,600
Acyl-CoA Oxidase I Deficiency ACOXI AR Reduced Risk Personalized Residual Risk: 1 in 39,000 Adams-Oliver Syndrome 4 EOGT AR Reduced Risk Personalized Residual Risk: 1 in 44,000 Adenosine Deaminase Deficiency ADA AR Reduced Risk Personalized Residual Risk: 1 in 5,000 Adrenocorticotropic Hormone Deficiency TBX19 AR Reduced Risk Personalized Residual Risk: 1 in 35,000 Adrenoleukodystrophy, X-Linked ABCD1 XL Reduced Risk Personalized Residual Risk: 1 in 19,000 Agammaglobulinemia BTK XL Reduced Risk Personalized Residual Risk: 1 in 19,000 Agammaglobulinemia BTK XL Reduced Risk Personalized Residual Risk: 1 in 19,000 Agenesis of the Corpus Callosum FRMD4A AR Reduced Risk Personalized Residual Risk: 1 in 1,000 Alcardi-Goutieres Syndrome (RNASEH2C-Related) Alcardi-Goutieres Syndrome (SAMHD1-Related) SAMHD1 AR Reduced Risk Personalized Residual Risk: 1 in 10,000 Alcardi-Goutieres Syndrome (TREXI-Related) TREX1 AR Reduced Risk Personalized Residual Risk: 1 in 10,000 Alcardi-Goutieres Syndrome (TREXI-Related) TREX1 AR Reduced Risk Personalized Residual Risk: 1 in 10,000 Alcardi-Goutieres Syndrome (TREXI-Related) TREX1 AR Reduced Risk Personalized Residual Risk: 1 in 10,000 Alkaptonuria HGD AR Reduced Risk Personalized Residual Risk: 1 in 100 Alpha-Thalassemia HBA1/HBA2 AR Reduced Risk Personalized Residual Risk: 1 in 1000 Alpha-Thalassemia Intellectual Disability Syndrome Alpha-Thalassemia Intellectual Disability Syndrome Alport Syndrome (COL4A3-Related) COL4A3 AR Reduced Risk Personalized Residual Risk: 1 in 1800 Alport Syndrome (COL4A4-Related) COL4A4 AR Reduced Risk Personalized Residual Risk: 1 in 1800 Alport Syndrome (COL4A4-Related) COL4A4 AR Reduced Risk Personalized Residual Risk: 1 in 1800		Acrodermatitis Enteropathica	SLC39A4	AR	Reduced Risk	Personalized Residual Risk: 1 in 12,000
Adams-Oliver Syndrome 4 Adams-Oliver Syndrome Oliciency Adams-Oliver Oliciency Adams-Oliver Syndrome Oliciency Adams-Oliver Oliciency Adams-Oliver Oliciency Adams-Oliver Oliciency Adams-Oliver Syndrome Oliciency Adams-Oliver Oliciency Adams-Oliver Syndrome Oliciency Adams-Oliver Olicience Adams-Oliver Olicience Adams-Oliver Olicience Adams-Oliver Olicience Adams-Oliver Olicience Adams-Oliver Olicience Adams-Olicience Ad		Acute Infantile Liver Failure	TRMU	AR	Reduced Risk	Personalized Residual Risk: 1 in 9.400
Adenosine Deaminase Deficiency ADA AR Reduced Risk Personalized Residual Risk: 1 in 5100 Adrenocorticotropic Hormone Deficiency TBX19 AR Reduced Risk Personalized Residual Risk: 1 in 35000 Adrenoleukodystrophy, X-Linked ABCD1 XL Reduced Risk Personalized Residual Risk: 1 in 19,000 Agammaglobulinemia BTK XL Reduced Risk Personalized Residual Risk: 1 in 19,000 Agenesis of the Corpus Callosum FRMD4A AR Reduced Risk Personalized Residual Risk: 1 in 1930000 Aicardi-Goutieres Syndrome (RNASEH2C- Related) RNASEH2C RNASEH2C AR Reduced Risk Personalized Residual Risk: 1 in 11,000 Aicardi-Goutieres Syndrome (SAMHD1-Related) AR Reduced Risk Personalized Residual Risk: 1 in 10,000 Aicardi-Goutieres Syndrome (TREX1-Related) TREX1 AR Reduced Risk Personalized Residual Risk: 1 in 3200 Albinism, Oculocutaneous, Type III TYRP1 AR Reduced Risk Personalized Residual Risk: 1 in 1,100 Alpha-Mannosidosis MAN2B1 AR Reduced Risk Personalized Residual Risk: 1 in 6,200 HBA1 Copy Number: 2 HBA2 Copy Number: 2 HBA3 Copy Number: 2 HBA3 Copy Number: 2 HBA3 Copy Number: 2 HBA4 Copy Number: 2 HBA3 Copy Number: 2 HBA3 Copy Number: 2 HBA4 Copy Number: 2 HBA3 Copy Number: 2 HBA4 Copy Number: 2 HBA3 Copy Number: 2 HBA4 Copy Number: 2 HBA4 Copy Number: 2 HBA5 Copy Number: 2 HBA6 Copy		Acyl-CoA Oxidase I Deficiency	ACOX1	AR	Reduced Risk	Personalized Residual Risk: 1 in 39,000
Adrenocorticotropic Hormone Deficiency TBX19 AR Reduced Risk Personalized Residual Risk: 1 in 35,000 Adrenoleukodystrophy, X-Linked ABCD1 XL Reduced Risk Personalized Residual Risk: 1 in 19,000 Agammaglobulinemia BTK XL Reduced Risk Personalized Residual Risk: 1 in 19,000 Agenesis of the Corpus Callosum FRMD4A AR Reduced Risk Personalized Residual Risk: 1 in 1,930,000 Aicardi-Goutieres Syndrome (RNASEH2C- Related) Aicardi-Goutieres Syndrome (SAMHD1-Related) Aicardi-Goutieres Syndrome (SAMHD1-Related) Aicardi-Goutieres Syndrome (TREX1-Related) AR Reduced Risk Personalized Residual Risk: 1 in 10,000 Aicardi-Goutieres Syndrome (TREX1-Related) TREX1 AR Reduced Risk Personalized Residual Risk: 1 in 3,500 Albinism, Oculocutaneous, Type III TYRP1 AR Reduced Risk Personalized Residual Risk: 1 in 1,500 Alpha-Mannosidosis MAN2B1 AR Reduced Risk Personalized Residual Risk: 1 in 1,600 Alpha-Thalassemia HBA1/HBA2 AR Reduced Risk Personalized Residual Risk: 1 in 6,200 HBA1/HBA2 Copy Number: 2 HBA2/Copy Number: 2 HBA2/DBA2 Sequencing: Negative Personalized Residual Risk: 1 in 1,800 Alpha-Thalassemia Intellectual Disability Syndrome Alport Syndrome (COL4A3-Related) COL4A3 AR Reduced Risk Personalized Residual Risk: 1 in 1,800 Alport Syndrome (COL4A4-Related) COL4A4 AR Reduced Risk Personalized Residual Risk: 1 in 1,800		Adams-Oliver Syndrome 4	EOGT	AR	Reduced Risk	Personalized Residual Risk: 1 in 44,000
Adrenoleukodystrophy, X-Linked ABCD1 XL Reduced Risk Personalized Residual Risk: 1 in 19,000 Agammaglobulinemia BTK XL Reduced Risk Personalized Residual Risk: 1 in 19,000 Agenesis of the Corpus Callosum FRMD4A AR Reduced Risk Personalized Residual Risk: 1 in 1,393,000 Aicardi-Goutieres Syndrome (RNASEH2C- Related) Aicardi-Goutieres Syndrome (SAMHD1-Related) Aicardi-Goutieres Syndrome (SAMHD1-Related) Aicardi-Goutieres Syndrome (TREX1-Related) TREX1 AR Reduced Risk Personalized Residual Risk: 1 in 1,0000 Aicardi-Goutieres Syndrome (TREX1-Related) TREX1 AR Reduced Risk Personalized Residual Risk: 1 in 3,500 Albinism, Oculocutaneous, Type III TYRP1 AR Reduced Risk Personalized Residual Risk: 1 in 1,000 Alpha-Mannosidosis MAN2B1 AR Reduced Risk Personalized Residual Risk: 1 in 1,000 HBA1 Copy Number: 2 HBA2 Copy Number: 2 HBA1 Copy Number: 2 HBA2 Copy Number: 2 HBA2 Copy Number: 2 HBA3 Copy Number: 2		Adenosine Deaminase Deficiency	ADA	AR	Reduced Risk	Personalized Residual Risk: 1 in 5,100
Agammaglobulinemia BTK XL Reduced Risk Personalized Residual Risk: 1 in 250,000 Agenesis of the Corpus Callosum FRMD4A AR Reduced Risk Personalized Residual Risk: 1 in 1,393,000 Aicardi-Goutieres Syndrome (RNASEH2C-Related) RNASEH2C Related) AR Reduced Risk Personalized Residual Risk: 1 in 1,000 Aicardi-Goutieres Syndrome (SAMHD1-Related) Aicardi-Goutieres Syndrome (TREX1-Related) Aicardi-Goutieres Syndrome (TREX1-Related) Albinism, Oculocutaneous, Type III TYRP1 AR Reduced Risk Personalized Residual Risk: 1 in 3,200 Albaptonuria HGD AR Reduced Risk Personalized Residual Risk: 1 in 1,100 Alpha-Mannosidosis MAN2B1 AR Reduced Risk Personalized Residual Risk: 1 in 1,100 Alpha-Thalassemia HBA1/HBA2 AR Reduced Risk Personalized Residual Risk: 1 in 1,000 HBA1/Copy Number: 2 HBA2 Copy Number: 2		Adrenocorticotropic Hormone Deficiency	TBX19	AR	Reduced Risk	Personalized Residual Risk: 1 in 35,000
Agenesis of the Corpus Callosum FRMD4A AR Reduced Risk Personalized Residual Risk: 1 in 1,393,000 Aicardi-Goutieres Syndrome (RNASEH2C- Related) AR Reduced Risk Personalized Residual Risk: 1 in 11,000 Aicardi-Goutieres Syndrome (SAMHD1-Related) AR Reduced Risk Personalized Residual Risk: 1 in 10,000 Aicardi-Goutieres Syndrome (TREX1-Related) TREX1 AR Reduced Risk Personalized Residual Risk: 1 in 3,200 Albinism, Oculocutaneous, Type III TYRP1 AR Reduced Risk Personalized Residual Risk: 1 in 3,500 Alkaptonuria HGD AR Reduced Risk Personalized Residual Risk: 1 in 1,000 Alpha-Mannosidosis MAN2B1 AR Reduced Risk Personalized Residual Risk: 1 in 1,000 HBA1 Copy Number: 2 HBA2 Copy Numbe		Adrenoleukodystrophy, X-Linked	ABCD1	XL	Reduced Risk	Personalized Residual Risk: 1 in 19,000
Aicardi-Goutieres Syndrome (RNASEH2C RNASEH2C RNASEH2C AR Reduced Risk Personalized Residual Risk: 1 in 11,000 Aicardi-Goutieres Syndrome (SAMHD1-Related) SAMHD1 AR Reduced Risk Personalized Residual Risk: 1 in 10,000 Aicardi-Goutieres Syndrome (TREX1-Related) TREX1 AR Reduced Risk Personalized Residual Risk: 1 in 3,200 Albinism, Oculocutaneous, Type III TYRP1 AR Reduced Risk Personalized Residual Risk: 1 in 3,500 Alkaptonuria HGD AR Reduced Risk Personalized Residual Risk: 1 in 1,100 Alpha-Mannosidosis MAN2B1 AR Reduced Risk Personalized Residual Risk: 1 in 6,200 HBA1 Copy Number: 2 HBA2 Copy Number: 2 HBA2 Copy Number: 2 No pathogenic copy number variants detected HBA1/HBA2 Sequencing: Negative Personalized Residual Risk: 1 in 1,000 Alpha-Thalassemia Intellectual Disability Syndrome Alport Syndrome (COL4A3-Related) COL4A3 AR Reduced Risk Personalized Residual Risk: 1 in 1,800 Alport Syndrome (COL4A4-Related) COL4A4 AR Reduced Risk Personalized Residual Risk: 1 in 1,800		Agammaglobulinemia	BTK	XL	Reduced Risk	Personalized Residual Risk: 1 in 250,000
Related) RIVASEH2C AR Reduced Risk Personalized Residual Risk: 1 in 10,000 Aicardi-Goutieres Syndrome (SAMHD1-Related) AR Reduced Risk Personalized Residual Risk: 1 in 10,000 Aicardi-Goutieres Syndrome (TREX1-Related) TREX1 AR Reduced Risk Personalized Residual Risk: 1 in 3,200 Albinism, Oculocutaneous, Type III TYRP1 AR Reduced Risk Personalized Residual Risk: 1 in 3,500 Alkaptonuria HGD AR Reduced Risk Personalized Residual Risk: 1 in 1,100 Alpha-Mannosidosis MAN2B1 AR Reduced Risk Personalized Residual Risk: 1 in 6,200 HBA1 Copy Number: 2 HBA2 Copy Number: 2 HBA2 Copy Number: 2 HBA2 Copy Number: 2 No pathogenic copy number variants detected HBA1/HBA2 Sequencing: Negative Personalized Residual Risk: 1 in 10,000 Alpha-Thalassemia Intellectual Disability Syndrome Alport Syndrome (COL4A3-Related) COL4A3 AR Reduced Risk Personalized Residual Risk: 1 in 1,800 Alport Syndrome (COL4A4-Related) COL4A4 AR Reduced Risk Personalized Residual Risk: 1 in 1,800		Agenesis of the Corpus Callosum	FRMD4A	AR	Reduced Risk	Personalized Residual Risk: 1 in 1,393,000
Aicardi-Goutieres Syndrome (TREX1-Related) TREX1 AR Reduced Risk Personalized Residual Risk: 1 in 3,200 Albinism, Oculocutaneous, Type III TYRP1 AR Reduced Risk Personalized Residual Risk: 1 in 3,500 Alkaptonuria HGD AR Reduced Risk Personalized Residual Risk: 1 in 1,100 Alpha-Mannosidosis MAN2B1 AR Reduced Risk Personalized Residual Risk: 1 in 6,200 HBA1 Copy Number: 2 HBA2 Copy Number: 2 HBA2 Copy Number: 2 No pathogenic copy number variants detected HBA1/HBA2 Sequencing: Negative Personalized Residual Risk: 1 in 1,000 Alpha-Thalassemia Intellectual Disability ATRX XL Reduced Risk Personalized Residual Risk: 1 in 48,000 Alport Syndrome (COL4A3-Related) COL4A3 AR Reduced Risk Personalized Residual Risk: 1 in 1,800 Alport Syndrome (COL4A4-Related) COL4A4 AR Reduced Risk Personalized Residual Risk: 1 in 1,800			RNASEH2C	AR	Reduced Risk	Personalized Residual Risk: 1 in 11,000
Albinism, Oculocutaneous, Type III TYRP1 AR Reduced Risk Personalized Residual Risk: 1 in 3,500 Alkaptonuria HGD AR Reduced Risk Personalized Residual Risk: 1 in 1,100 Alpha-Mannosidosis MAN2B1 AR Reduced Risk Personalized Residual Risk: 1 in 6,200 HBA1 Copy Number: 2 HBA2 Copy Number: 2 HBA2 Copy Number: 2 No pathogenic copy number variants detected HBA1/HBA2 Sequencing: Negative Personalized Residual Risk: 1 in 10,000 Alpha-Thalassemia Intellectual Disability Syndrome Alport Syndrome (COL4A3-Related) COL4A3 AR Reduced Risk Personalized Residual Risk: 1 in 48,000 Alport Syndrome (COL4A4-Related) COL4A4 AR Reduced Risk Personalized Residual Risk: 1 in 1,800 Alport Syndrome (COL4A4-Related) COL4A4 AR Reduced Risk Personalized Residual Risk: 1 in 1,800		Aicardi-Goutieres Syndrome (SAMHD1-Related)	SAMHD1	AR	Reduced Risk	Personalized Residual Risk: 1 in 10,000
Alkaptonuria Alpha-Mannosidosis MAN2B1 AR Reduced Risk Personalized Residual Risk: 1 in 1,100 HBA1/HBA2 AR Reduced Risk Personalized Residual Risk: 1 in 6,200 HBA1 Copy Number: 2 HBA2 Copy Number: 2 HBA2 Copy Number: 2 No pathogenic copy number variants detected HBA1/HBA2 Sequencing: Negative Personalized Residual Risk: 1 in 10,000 Alpha-Thalassemia Intellectual Disability Syndrome Alport Syndrome (COL4A3-Related) COL4A3 AR Reduced Risk Personalized Residual Risk: 1 in 1,800 Alport Syndrome (COL4A4-Related) COL4A4 AR Reduced Risk Personalized Residual Risk: 1 in 1,800		Aicardi-Goutieres Syndrome (TREX1-Related)	TREX1	AR	Reduced Risk	Personalized Residual Risk: 1 in 3,200
Alpha-Mannosidosis MAN2B1 AR Reduced Risk Personalized Residual Risk: 1 in 6,200 HBA1 Copy Number: 2 HBA2 Copy Number: 2 HBA2 Copy Number: 2 HBA1 HBA2 No pathogenic copy number variants detected HBA1 HBA2 Sequencing: Negative Personalized Residual Risk: 1 in 10,000 Alpha-Thalassemia Intellectual Disability Syndrome Alport Syndrome (COL4A3-Related) COL4A3 AR Reduced Risk Personalized Residual Risk: 1 in 1,800 Alport Syndrome (COL4A4-Related) COL4A4 AR Reduced Risk Personalized Residual Risk: 1 in 1,800		Albinism, Oculocutaneous, Type III	TYRP1	AR	Reduced Risk	Personalized Residual Risk: 1 in 3,500
Alpha-Thalassemia Alpha-Thalassemia Intellectual Disability Syndrome Alport Syndrome (COL4A4-Related) AR AR Reduced Risk Personalized Residual Risk: 1 in 10,000 Alport Syndrome (COL4A3-Related) COL4A3 AR Reduced Risk Reduced Risk Reduced Risk Personalized Residual Risk: 1 in 1,800 Alport Syndrome (COL4A4-Related) COL4A4 AR Reduced Risk Reduced Risk Personalized Residual Risk: 1 in 1,800		Alkaptonuria	HGD	AR	Reduced Risk	Personalized Residual Risk: 1 in 1,100
Alpha-Thalassemia HBA1/HBA2 AR Reduced Risk HBA2 Copy Number: 2 No pathogenic copy number variants detected HBA1/HBA2 Sequencing: Negative Personalized Residual Risk: 1 in 10,000 Alpha-Thalassemia Intellectual Disability Syndrome Alport Syndrome (COL4A3-Related) COL4A3 AR Reduced Risk Personalized Residual Risk: 1 in 1,800 Alport Syndrome (COL4A4-Related) COL4A4 AR Reduced Risk Personalized Residual Risk: 1 in 1,800		Alpha-Mannosidosis	MAN2B1	AR	Reduced Risk	Personalized Residual Risk: 1 in 6,200
Alpha-Thalassemia Intellectual Disability Syndrome Alport Syndrome (COL4A3-Related) COL4A3 AR Reduced Risk Personalized Residual Risk: 1 in 48,000 AR Reduced Risk Personalized Residual Risk: 1 in 1,800 Alport Syndrome (COL4A4-Related) AR Reduced Risk Personalized Residual Risk: 1 in 1,800		Alpha-Thalassemia	HBA1/HBA2	AR	Reduced Risk	HBA2 Copy Number: 2 No pathogenic copy number variants detected HBA1/ HBA2 Sequencing: Negative
Alport Syndrome (COL4A3-Related) COL4A3 AR Reduced Risk Personalized Residual Risk: 1 in 1,800 Alport Syndrome (COL4A4-Related) COL4A4 AR Reduced Risk Personalized Residual Risk: 1 in 1,800		•	ATRX	XL	Reduced Risk	Personalized Residual Risk: 1 in 48,000
		•	COL4A3	AR	Reduced Risk	Personalized Residual Risk: 1 in 1,800
Alport Syndrome (COL4A5-Related) COL4A5 XL Reduced Risk Personalized Residual Risk: 1 in 150.000		Alport Syndrome (COL4A4-Related)	COL4A4	AR	Reduced Risk	Personalized Residual Risk: 1 in 1,800
		Alport Syndrome (COL4A5-Related)	COL4A5	XL	Reduced Risk	Personalized Residual Risk: 1 in 150,000





Alstrom Syndrome	ALMS1	AR	Reduced Risk	Personalized Residual Risk: 1 in 3,800
Andermann Syndrome	SLC12A6	AR	Reduced Risk	Personalized Residual Risk: 1 in 151,000
Antley-Bixler Syndrome (POR-Related)	POR	AR	Reduced Risk	Personalized Residual Risk: 1 in 4,000
Argininemia	ARG1	AR	Reduced Risk	Personalized Residual Risk: 1 in 6,500
Argininosuccinic Aciduria	ASL	AR	Reduced Risk	Personalized Residual Risk: 1 in 1,200
Aromatase Deficiency	CYP19A1	AR	Reduced Risk	Personalized Residual Risk: 1 in 5,400
Arthrogryposis, Intellectual Disability, and Seizures	SLC35A3	AR	Reduced Risk	Personalized Residual Risk: 1 in 454,000
Asparagine Synthetase Deficiency	ASNS	AR	Reduced Risk	Personalized Residual Risk: 1 in 202,000
Aspartylglycosaminuria	AGA	AR	Reduced Risk	Personalized Residual Risk: 1 in 13,000
Ataxia With Isolated Vitamin E Deficiency	TTPA	AR	Reduced Risk	Personalized Residual Risk: 1 in 61,000
Ataxia-Telangiectasia	ATM	AR	Reduced Risk	Personalized Residual Risk: 1 in 1,300
Ataxia-Telangiectasia-Like Disorder 1	MRE11	AR	Reduced Risk	Personalized Residual Risk: 1 in 5,500
Autosomal Recessive Spastic Ataxia of Charlevoix-Saguenay	SACS	AR	Reduced Risk	Personalized Residual Risk: 1 in 2,600
Bardet-Biedl Syndrome (ARL6-Related)	ARL6	AR	Reduced Risk	Personalized Residual Risk: 1 in 29,000
Bardet-Biedl Syndrome (<i>BBS10</i> -Related)	BBS10	AR	Reduced Risk	Personalized Residual Risk: 1 in 2,700
Bardet-Biedl Syndrome (BBS12-Related)	BBS12	AR	Reduced Risk	Personalized Residual Risk: 1 in 9,900
Bardet-Biedl Syndrome (<i>BBS1</i> -Related)	BBS1	AR	Reduced Risk	Personalized Residual Risk: 1 in 6,400
Bardet-Biedl Syndrome (BBS2-Related)	BBS2	AR	Reduced Risk	Personalized Residual Risk: 1 in 1,200
Bardet-Biedl Syndrome (BBS4-Related)	BBS4	AR	Reduced Risk	Personalized Residual Risk: 1 in 22,000
Bare Lymphocyte Syndrome, Type II	CIITA	AR	Reduced Risk	Personalized Residual Risk: 1 in 35,000
Barth Syndrome	TAZ	XL	Reduced Risk	Personalized Residual Risk: 1 in 183,000
Bartter Syndrome, Type 3	CLCNKB	AR	Reduced Risk	Personalized Residual Risk: 1 in 740
Bartter Syndrome, Type 4A	BSND	AR	Reduced Risk	Personalized Residual Risk: 1 in 91,000
Bernard-Soulier Syndrome, Type A1	GP1BA	AR	Reduced Risk	Personalized Residual Risk: 1 in 42,000
Bernard-Soulier Syndrome, Type C	GP9	AR	Reduced Risk	Personalized Residual Risk: 1 in 3,300
Beta-Globin-Related Hemoglobinopathies	HBB	AR	Reduced Risk	Personalized Residual Risk (Beta-Globin-Related Hemoglobinopathies): 1 in 2,000 Personalized Residual Risk (Beta-Globin-Related Hemoglobinopathies: HbS Variant) 790,000 Personalized Residual Risk (Beta-Globin-Related Hemoglobinopathies: HbC Variant in 2,107,000
Beta-Ketothiolase Deficiency	ACAT1	AR	Reduced Risk	Personalized Residual Risk: 1 in 5,400
Beta-Mannosidosis	MANBA	AR	Reduced Risk	Personalized Residual Risk: 1 in 9,100
BH4-Deficient Hyperphenylalaninemia C	QDPR	AR	Reduced Risk	Personalized Residual Risk: 1 in 3,100
BH4-Deficient Hyperphenylalaninemia D	PCBD1	AR	Reduced Risk	Personalized Residual Risk: 1 in 8,000
Bilateral Frontoparietal Polymicrogyria	GPR56	AR	Reduced Risk	Personalized Residual Risk: 1 in 203,000
Biotinidase Deficiency	BTD	AR	Reduced Risk	Personalized Residual Risk: 1 in 500
Bloom Syndrome	BLM	AR	Reduced Risk	Personalized Residual Risk: 1 in 7,400
Canavan Disease	ASPA	AR	Reduced Risk	Personalized Residual Risk: 1 in 4,000
Carbamoylphosphate Synthetase I Deficiency	CPS1	AR	Reduced Risk	Personalized Residual Risk: 1 in 1,100
Carnitine Acylcarnitine Translocase Deficiency	SLC25A20	AR	Reduced Risk	Personalized Residual Risk: 1 in 4,100
Carnitine Palmitoyltransferase IA Deficiency	CPT1A	AR	Reduced Risk	Personalized Residual Risk: 1 in 24,000
Carnitine Palmitoyltransferase II Deficiency	CPT2	AR	Reduced Risk	Personalized Residual Risk: 1 in 670
Carpenter Syndrome	RAB23	AR	Reduced Risk	Personalized Residual Risk: 1 in 21,000
Cartilage-Hair Hypoplasia	RMRP	AR	Reduced Risk	Personalized Residual Risk: 1 in 960
Catecholaminergic Polymorphic Ventricular				
Tachycardia	CASQ2	AR	Reduced Risk	Personalized Residual Risk: 1 in 5,900
Control Dissortion and Total and	1005		Reduced Risk	Personalized Residual Risk: 1 in 781,000
Central Hypothyroidism and Testicular Enlargement	IGSF1	XL	Reduced Risk	reisoliauzea Residuat Risk. 1 III /01,000





Cerebral Creatine Deficiency Syndrome 2	GAMT	AR	Reduced Risk	Personalized Residual Risk: 1 in 2,100
Cerebral Creatine Deficiency Syndrome 3	GATM	AR	Reduced Risk	Personalized Residual Risk: 1 in 7,900
Cerebral Dysgenesis, Neuropathy, Ichthyosis, and Palmoplantar Keratoderma Syndrome	SNAP29	AR	Reduced Risk	Personalized Residual Risk: 1 in 1,730,000
Cerebrotendinous Xanthomatosis	CYP27A1	AR	Reduced Risk	Personalized Residual Risk: 1 in 3,900
Charcot-Marie-Tooth Disease, Type 4D	NDRG1	AR	Reduced Risk	Personalized Residual Risk: 1 in 730,000
Charcot-Marie-Tooth Disease, Type 5 / Arts Syndrome	PRPS1	XL	Reduced Risk	Personalized Residual Risk: 1 in 114,000
Charcot-Marie-Tooth Disease, X-Linked	GJB1	XL	Reduced Risk	Personalized Residual Risk: 1 in 11,000
Chediak-Higashi Syndrome	LYST	AR	Reduced Risk	Personalized Residual Risk: 1 in 7,100
Chondrodysplasia Punctata	ARSE	XL	Reduced Risk	Personalized Residual Risk: 1 in 862,000
Choreoacanthocytosis	VPS13A	AR	Reduced Risk	Personalized Residual Risk: 1 in 13,000
Choroideremia	СНМ	XL	Reduced Risk	Personalized Residual Risk: 1 in 125,000
Chronic Granulomatous Disease (<i>CYBA</i> -Related)	CYBA	AR	Reduced Risk	Personalized Residual Risk: 1 in 5,000
Chronic Granulomatous Disease (<i>CYBB</i> -Related)	CYBB	XL	Reduced Risk	Personalized Residual Risk: 1 in 294,000
Citrin Deficiency	SLC25A13	AR	Reduced Risk	Personalized Residual Risk: 1 in 12,000
Citrullinemia, Type 1	ASS1	AR	Reduced Risk	Personalized Residual Risk: 1 in 2,500
Cockayne Syndrome, Type A	ERCC8	AR	Reduced Risk	Personalized Residual Risk: 1 in 8,900
Cockayne Syndrome, Type B and other <i>ERCC6</i> - Related Disorders	ERCC6	AR	Reduced Risk	Personalized Residual Risk: 1 in 8,100
Cohen Syndrome	VPS13B	AR	Reduced Risk	Personalized Residual Risk: 1 in 6,400
Combined Factor V and VIII Deficiency	LMAN1	AR	Reduced Risk	Personalized Residual Risk: 1 in 102,000
Combined Malonic and Methylmalonic Aciduria	ACSF3	AR	Reduced Risk	Personalized Residual Risk: 1 in 2,400
Combined Oxidative Phosphorylation Deficiency 1	GFM1	AR	Reduced Risk	Personalized Residual Risk: 1 in 13,000
Combined Oxidative Phosphorylation Deficiency 3	TSFM	AR	Reduced Risk	Personalized Residual Risk: 1 in 27,000
Combined Pituitary Hormone Deficiency 1	POU1F1	AR	Reduced Risk	Personalized Residual Risk: 1 in 3,900
Combined Pituitary Hormone Deficiency 2	PROP1	AR	Reduced Risk	Personalized Residual Risk: 1 in 2,800
Combined Pituitary Hormone Deficiency 3	LHX3	AR	Reduced Risk	Personalized Residual Risk: 1 in 140,000
Combined SAP Deficiency	PSAP	AR	Reduced Risk	Personalized Residual Risk: 1 in 44,000
Cone-Rod Dystrophy 6 / Leber Congenital Amaurosis 1	GUCY2D	AR	Reduced Risk	Personalized Residual Risk: 1 in 1,200
Congenital Adrenal Hyperplasia due to 11-Beta- Hydroxylase Deficiency	CYP11B1	AR	Reduced Risk	Personalized Residual Risk: 1 in 520
Congenital Adrenal Hyperplasia due to 17- Alpha-Hydroxylase Deficiency	CYP17A1	AR	Reduced Risk	Personalized Residual Risk: 1 in 1,800
Congenital Adrenal Hyperplasia due to 21- Hydroxylase Deficiency	CYP21A2	AR	Reduced Risk	CYP21A2 copy number: 2 CYP21A2 sequencing: Negative Personalized Residual Risk (Congenital Adrenal Hyperplasia due to 21-Hydroxylas Deficiency (Non-Classic)): 1 in 200 Personalized Residual Risk (Congenital Adrenal Hyperplasia due to 21-Hydroxylas Deficiency (Classic)): 1 in 1,300
Congenital Adrenal Hypoplasia (<i>NR0B1</i> -Related)	NRoB1	XL	Reduced Risk	Personalized Residual Risk: 1 in 353,000
Congenital Adrenal Insufficiency (<i>CYP11A1</i> - Related)	CYP11A1	AR	Reduced Risk	Personalized Residual Risk: 1 in 6,100
Congenital Amegakaryocytic Thrombocytopenia	MPL	AR	Reduced Risk	Personalized Residual Risk: 1 in 3,100
Congenital Bile Acid Synthesis Defect (<i>AKR1D1</i> - Related)	AKR1D1	AR	Reduced Risk	Personalized Residual Risk: 1 in 6,900
Congenital Bile Acid Synthesis Defect (<i>HSD3B7</i> - Related)	HSD3B7	AR	Reduced Risk	Personalized Residual Risk: 1 in 8,900
Congenital Disorder of Deglycosylation	NGLY1	AR	Reduced Risk	Personalized Residual Risk: 1 in 14,000
Congenital Disorder of Glycosylation, Type Ia	PMM2	AR	Reduced Risk	Personalized Residual Risk: 1 in 540
Congenital Disorder of Glycosylation, Type Ib	MPI	AR	Reduced Risk	Personalized Residual Risk: 1 in 5,600
Congenital Disorder of Glycosylation, Type Ic	ALG6	AR	Reduced Risk	Personalized Residual Risk: 1 in 4,100





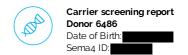
Congenital Disorder of Glycosylation, Type Im	DOLK	AR	Reduced Risk	Personalized Residual Risk: 1 in 134,000
Congenital Dyserythropoietic Anemia Type 2	SEC23B	AR	Reduced Risk	Personalized Residual Risk: 1 in 1,000
Congenital Dyserythropoietic Anemia, Type Ia	CDAN1	AR	Reduced Risk	Personalized Residual Risk: 1 in 470
Congenital Ichthyosis 4A and 4B	ABCA12	AR	Reduced Risk	Personalized Residual Risk: 1 in 5,100
Congenital Insensitivity to Pain with Anhidrosis	NTRK1	AR	Reduced Risk	Personalized Residual Risk: 1 in 5,700
Congenital Muscular Dystrophy (<i>LAMA2</i> - Related)	LAMA2	AR	Reduced Risk	Personalized Residual Risk: 1 in 640
Congenital Myasthenic Syndrome (<i>CHAT</i> - Related)	CHAT	AR	Reduced Risk	Personalized Residual Risk: 1 in 3,100
Congenital Myasthenic Syndrome (<i>CHRNE</i> - Related)	CHRNE	AR	Reduced Risk	Personalized Residual Risk: 1 in 4,100
Congenital Myasthenic Syndrome (<i>DOK7</i> - Related)	DOK7	AR	Reduced Risk	Personalized Residual Risk: 1 in 1,200
Congenital Myasthenic Syndrome (<i>RAPSN</i> - Related)	RAPSN	AR	Reduced Risk	Personalized Residual Risk: 1 in 2,900
Congenital Neutropenia (<i>HAX1</i> -Related)	HAX1	AR	Reduced Risk	Personalized Residual Risk: 1 in 82,000
Congenital Neutropenia (<i>VPS45</i> -Related)	VPS45	AR	Reduced Risk	Personalized Residual Risk: 1 in 163,000
Congenital Nongoitrous Hypothyroidism 1	TSHR	AR	Reduced Risk	Personalized Residual Risk: 1 in 1,000
Congenital Nongoitrous Hypothyroidism 4	TSHB	AR	Reduced Risk	Personalized Residual Risk: 1 in 118,000
Congenital Secretory Chloride Diarrhea 1	SLC26A3	AR	Reduced Risk	Personalized Residual Risk: 1 in 2,400
Corneal Dystrophy and Perceptive Deafness	SLC4A11	AR	Reduced Risk	Personalized Residual Risk: 1 in 4,600
Corticosterone Methyloxidase Deficiency	CYP11B2	AR	Reduced Risk	Personalized Residual Risk: 1 in 1,500
Cystic Fibrosis	CFTR	AR	Reduced Risk	Personalized Residual Risk: 1 in 440
Cystinosis	CTNS	AR	Reduced Risk	Personalized Residual Risk: 1 in 7,700
Cystinuria (<i>SLC3A1</i> -Related)	SLC3A1	AR	Reduced Risk	Personalized Residual Risk: 1 in 590
Cytochrome C Oxidase Deficiency / Leigh Syndrome (COX15-Related)	COX15	AR	Reduced Risk	Personalized Residual Risk: 1 in 3,300
D-Bifunctional Protein Deficiency	HSD17B4	AR	Reduced Risk	Personalized Residual Risk: 1 in 5,000
Deafness, Autosomal Recessive 3	MYO15A	AR	Reduced Risk	Personalized Residual Risk: 1 in 240
Deafness, Autosomal Recessive 59	PJVK	AR	Reduced Risk	Personalized Residual Risk: 1 in 57,000
Deafness, Autosomal Recessive 7	TMC1	AR	Reduced Risk	Personalized Residual Risk: 1 in 1,200
Deafness, Autosomal Recessive 76	SYNE4	AR	Reduced Risk	Personalized Residual Risk: 1 in 43,000
Deafness, Autosomal Recessive 77	LOXHD1	AR	Reduced Risk	Personalized Residual Risk: 1 in 6,700
Deafness, Autosomal Recessive 8/10	TMPRSS3	AR	Reduced Risk	Personalized Residual Risk: 1 in 510
Deafness, Autosomal Recessive g	OTOF	AR	Reduced Risk	Personalized Residual Risk: 1 in 1,400
Desbuquois Dysplasia 1	CANT1	AR	Reduced Risk	Personalized Residual Risk: 1 in 24,000
Desmosterolosis	DHCR24	AR	Reduced Risk	Personalized Residual Risk: 1 in 27,000
Diaphanospondylodysostosis	BMPER	AR	Reduced Risk	Personalized Residual Risk: 1 in 18,000
Distal Renal Tubular Acidosis and other <i>SLC4A1</i> -related Disorders	SLC4A1	AR	Reduced Risk	Personalized Residual Risk: 1 in 4,000
Duchenne Muscular Dystrophy / Becker Muscular Dystrophy	DMD	XL	Reduced Risk	Personalized Residual Risk: 1 in 10,000
Dyskeratosis Congenita (<i>DKC1</i> -related)	DKC1	XL	Reduced Risk	Personalized Residual Risk: 1 in 9,259,000
Dyskeratosis Congenita (<i>RTEL1</i> -Related)	RTEL1	AR	Reduced Risk	Personalized Residual Risk: 1 in 9,800
Dystrophic Epidermolysis Bullosa	COL7A1	AR	Reduced Risk	Personalized Residual Risk: 1 in 900
Ehlers-Danlos Syndrome, Type VI	PLOD1	AR	Reduced Risk	Personalized Residual Risk: 1 in 20,000
Ehlers-Danlos Syndrome, Type VIIC	ADAMTS2	AR	Reduced Risk	Personalized Residual Risk: 1 in 243,000
Ellis-Van Creveld Syndrome (EVC2-Related)	EVC2	AR	Reduced Risk	Personalized Residual Risk: 1 in 6,300
Ellis-van Creveld Syndrome (<i>EVC</i> -Related)	EVC	AR	Reduced Risk	Personalized Residual Risk: 1 in 4,200
Emery-Dreifuss Myopathy 1	EMD	XL	Reduced Risk	Personalized Residual Risk: 1 in 833,000
Enhanced S-Cone Syndrome	NR2E3	AR	Reduced Risk	Personalized Residual Risk: 1 in 1,600
Ethylmalonic Encephalopathy	ETHE1	AR	Reduced Risk	Personalized Residual Risk: 1 in 3,400
Fabry Disease	GLA	XL	Reduced Risk	Personalized Residual Risk: 1 in 7,700
, 5100000	GL/ I	/\L	Moduoca Nisk	. SISSINGLES RESIDUAL RISK, I III /,/OU






Factor VII Deficiency	F7	AR	Reduced Risk	Personalized Residual Risk: 1 in 450
Factor XI Deficiency	F11	AR	Reduced Risk	Personalized Residual Risk: 1 in 1,500
Familial Autosomal Recessive Hypercholesterolemia	LDLRAP1	AR	Reduced Risk	Personalized Residual Risk: 1 in 136,000
Familial Dysautonomia	IKBKAP	AR	Reduced Risk	Personalized Residual Risk: 1 in 51,000
Familial Hypercholesterolemia	LDLR	AR	Reduced Risk	Personalized Residual Risk: 1 in 280
Familial Hyperinsulinemic Hypoglycemia 4 / 3- Hydroxyacyl-CoA Dehydrogenase Deficiency	HADH	AR	Reduced Risk	Personalized Residual Risk: 1 in 9,200
Familial Hyperinsulinism (ABCC8-Related)	ABCC8	AR	Reduced Risk	Personalized Residual Risk: 1 in 450
Familial Hyperinsulinism (<i>KCNJ11</i> -Related)	KCNJ11	AR	Reduced Risk	Personalized Residual Risk: 1 in 5,300
Familial Hyperphosphatemic Tumoral Calcinosis	GALNT3	AR	Reduced Risk	Personalized Residual Risk: 1 in 7,800
Familial Mediterranean Fever	MEFV	AR	Reduced Risk	Personalized Residual Risk: 1 in 1,200
Fanconi Anemia, Group A	FANCA	AR	Reduced Risk	Personalized Residual Risk: 1 in 1,100
Fanconi Anemia, Group C	FANCC	AR	Reduced Risk	Personalized Residual Risk: 1 in 12,000
Fanconi Anemia, Group G	FANCG	AR	Reduced Risk	Personalized Residual Risk: 1 in 28,000
Fanconi-Bickel Syndrome	SLC2A2	AR	Reduced Risk	Personalized Residual Risk: 1 in 4,000
Fragile X Syndrome	FMR1	XL	Reduced Risk	FMR1 CGG repeat sizes: Not Performed FMR1 Sequencing: Negative Fragile X CGG triplet repeat expansion testin was not performed at this time, as the patien has either been previously tested or is a main Personalized Residual Risk: 1 in 19,000
Fructose-1,6-Bisphosphatase Deficiency	FBP1	AR	Reduced Risk	Personalized Residual Risk: 1 in 2,600
Fucosidosis	FUCA1	AR	Reduced Risk	Personalized Residual Risk: 1 in 9,200
Fumarase Deficiency	FH	AR	Reduced Risk	Personalized Residual Risk: 1 in 2,500
Fundus Albipunctatus	RDH5	AR	Reduced Risk	Personalized Residual Risk: 1 in 2,000
Galactokinase Deficiency	GALK1	AR	Reduced Risk	Personalized Residual Risk: 1 in 2,700
Galactose Epimerase Deficiency	GALE	AR	Reduced Risk	Personalized Residual Risk: 1 in 5,600
Galactosemia	GALT	AR	Reduced Risk	Personalized Residual Risk: 1 in 3,200
Galactosialidosis	CTSA	AR	Reduced Risk	Personalized Residual Risk: 1 in 7,900
Gaucher Disease	GBA	AR	Reduced Risk	Personalized Residual Risk: 1 in 1,300
Generalized Thyrotropin-Releasing Hormone Resistance	TRHR	AR	Reduced Risk	Personalized Residual Risk: 1 in 104,000
Geroderma Osteodysplasticum	GORAB	AR	Reduced Risk	Personalized Residual Risk: 1 in 70,000
Gitelman Syndrome	SLC12A3	AR	Reduced Risk	Personalized Residual Risk: 1 in 290
Glanzmann Thrombasthenia (<i>ITGA2B</i> -Related)	ITGA2B	AR	Reduced Risk	Personalized Residual Risk: 1 in 1,800
Glanzmann Thrombasthenia (<i>ITGB3</i> -Related)	ITGB3	AR	Reduced Risk	Personalized Residual Risk: 1 in 1,600
Glutaric Acidemia, Type I	GCDH	AR	Reduced Risk	Personalized Residual Risk: 1 in 2,700
Glutaric Acidemia, Type IIa	ETFA	AR	Reduced Risk	Personalized Residual Risk: 1 in 4,700
Glutaric Acidemia, Type IIb	ETFB	AR	Reduced Risk	Personalized Residual Risk: 1 in 5,900
Glutaric Acidemia, Type IIc	ETFDH	AR	Reduced Risk	Personalized Residual Risk: 1 in 1,700
Glutathione Synthetase Deficiency	GSS	AR	Reduced Risk	Personalized Residual Risk: 1 in 3,500
Glycine Encephalopathy (AMT-Related)	AMT	AR	Reduced Risk	Personalized Residual Risk: 1 in 5,700
Glycine Encephalopathy (GLDC-Related)	GLDC	AR	Reduced Risk	Personalized Residual Risk: 1 in 760
Glycogen Storage Disease, Type 0	GYS2	AR	Reduced Risk	Personalized Residual Risk: 1 in 1,200
Glycogen Storage Disease, Type Ia	G6PC	AR	Reduced Risk	Personalized Residual Risk: 1 in 5,300
Glycogen Storage Disease, Type Ib	SLC37A4	AR	Reduced Risk	Personalized Residual Risk: 1 in 7,300
Glycogen Storage Disease, Type II	GAA	AR	Reduced Risk	Personalized Residual Risk: 1 in 520
Glycogen Storage Disease, Type III	AGL	AR	Reduced Risk	Personalized Residual Risk: 1 in 5,600
Glycogen Storage Disease, Type IV / Adult Polyglucosan Body Disease	GBE1	AR	Reduced Risk	Personalized Residual Risk: 1 in 2,400
Glycogen Storage Disease, Type IXb	PHKB	AR	Reduced Risk	Personalized Residual Risk: 1 in 2,600





Glycogen Storage Disease, Type VI	PYGL	AR	Reduced Risk	Personalized Residual Risk: 1 in 1,600
Glycogen Storage Disease, Type VII	PFKM	AR	Reduced Risk	Personalized Residual Risk: 1 in 4,300
GRACILE Syndrome and Other <i>BCS1L</i> -Related Disorders	BCS1L	AR	Reduced Risk	Personalized Residual Risk: 1 in 3,900
Gray Platelet Syndrome	NBEAL2	AR	Reduced Risk	Personalized Residual Risk: 1 in 6,800
Growth Hormone Deficiency, Type IB	GHRHR	AR	Reduced Risk	Personalized Residual Risk: 1 in 3,900
Hemochromatosis, Type 2A	HFE2	AR	Reduced Risk	Personalized Residual Risk: 1 in 12,000
Hemochromatosis, Type 3	TFR2	AR	Reduced Risk	Personalized Residual Risk: 1 in 11,000
Hereditary Fructose Intolerance	ALDOB	AR	Reduced Risk	Personalized Residual Risk: 1 in 1,900
Hereditary Spastic Paraparesis 49	TECPR2	AR	Reduced Risk	Personalized Residual Risk: 1 in 116,000
Hermansky-Pudlak Syndrome, Type 1	HPS1	AR	Reduced Risk	Personalized Residual Risk: 1 in 3,500
Hermansky-Pudlak Syndrome, Type 3	HPS3	AR	Reduced Risk	Personalized Residual Risk: 1 in 49,000
Hermansky-Pudlak Syndrome, Type 4	HPS4	AR	Reduced Risk	Personalized Residual Risk: 1 in 35,000
Hermansky-Pudlak Syndrome, Type 6	HPS6	AR	Reduced Risk	Personalized Residual Risk: 1 in 87,000
HMG-CoA Lyase Deficiency	HMGCL	AR	Reduced Risk	Personalized Residual Risk: 1 in 2,700
Hmg-CoA Synthase 2 Deficiency	HMGCS2	AR	Reduced Risk	Personalized Residual Risk: 1 in 2,000
Holocarboxylase Synthetase Deficiency	HLCS	AR	Reduced Risk	Personalized Residual Risk: 1 in 5.500
Homocystinuria (<i>CBS</i> -Related)	CBS	AR	Reduced Risk	Personalized Residual Risk: 1 in 1,400
Homocystinuria due to MTHFR Deficiency	MTHFR	AR	Reduced Risk	Personalized Residual Risk: 1 in 1,300
Homocystinuria, cblE Type	MTRR	AR	Reduced Risk	Personalized Residual Risk: 1 in 9,600
Homocystinuria-Megaloblastic Anemia, Cobalamin G Type	MTR	AR	Reduced Risk	Personalized Residual Risk: 1 in 2,100
Hydrocephalus	L1CAM	XL	Reduced Risk	Personalized Residual Risk: 1 in 40,000
Hydrolethalus Syndrome	HYLS1	AR	Reduced Risk	Personalized Residual Risk: 1 in 52,000
Hyper-Igm Syndrome	CD40LG	XL	Reduced Risk	Personalized Residual Risk: 1 in 1,167,000
Hyperornithinemia-Hyperammonemia- Homocitrullinuria Syndrome	SLC25A15	AR	Reduced Risk	Personalized Residual Risk: 1 in 5,700
Hyperuricemia, Pulmonary Hypertension, Renal Failure, and Alkalosis	SARS2	AR	Reduced Risk	Personalized Residual Risk: 1 in 23,000
Hypohidrotic Ectodermal Dysplasia 1	EDA	XL	Reduced Risk	Personalized Residual Risk: 1 in 22,000
Hypomagnesemia 1	TRPM6	AR	Reduced Risk	Personalized Residual Risk: 1 in 11,000
Hypomyelinating Leukodystrophy 3	AIMP1	AR	Reduced Risk	Personalized Residual Risk: 1 in 341,000
Hypomyelinating Leukodystrophy 12	VPS11	AR	Reduced Risk	Personalized Residual Risk: 1 in 72,000
Hypoparathyroidism-Retardation-Dysmorphic Syndrome	TBCE	AR	Reduced Risk	Personalized Residual Risk: 1 in 21,000
Hypophosphatasia	ALPL	AR	Reduced Risk	Personalized Residual Risk: 1 in 790
Hypophosphatemic Rickets with Hypercalciuria	SLC34A3	AR	Reduced Risk	Personalized Residual Risk: 1 in 1,200
Hypotrichosis 8 / Autosomal Recessive Woolly Hair 1	LPAR6	AR	Reduced Risk	Personalized Residual Risk: 1 in 27,000
Immunodeficiency 18	CD3E	AR	Reduced Risk	Personalized Residual Risk: 1 in 73,000
lmmunodeficiency 19	CD3D	AR	Reduced Risk	Personalized Residual Risk: 1 in 46,000
Inclusion Body Myopathy 2	GNE	AR	Reduced Risk	Personalized Residual Risk: 1 in 2,000
Infantile Cerebral and Cerebellar Atrophy	MED17	AR	Reduced Risk	Personalized Residual Risk: 1 in 129,000
Infantile Neuroaxonal Dystrophy 1 and other PLA2G6-Related Disorders	PLA2G6	AR	Reduced Risk	Personalized Residual Risk: 1 in 690
Intellectual Disability, Autosomal Recessive 3	CC2D1A	AR	Reduced Risk	Personalized Residual Risk: 1 in 220,000
Intrahepatic Cholestasis	ATP8B1	AR	Reduced Risk	Personalized Residual Risk: 1 in 1,400
Isovaleric Acidemia	IVD	AR	Reduced Risk	Personalized Residual Risk: 1 in 2,000
Joubert Syndrome 2	TMEM216	AR	Reduced Risk	Personalized Residual Risk: 1 in 152,000
Joubert Syndrome 4 / Senior-Loken Syndrome 1 / Juvenile Nephronophthisis 1	NPHP1	AR	Reduced Risk	Personalized Residual Risk: 1 in 21,000
Joubert Syndrome 7 / Meckel Syndrome 5 / COACH Syndrome	RPGRIP1L	AR	Reduced Risk	Personalized Residual Risk: 1 in 32,000
Junctional Epidermolysis Bullosa (COL17A1-	COL17A1	AR	Reduced Risk	Personalized Residual Risk: 1 in 25,000





Junctional Epidermolysis Bullosa (<i>ITGA6</i> - Related)	ITGA6	AR	Reduced Risk	Personalized Residual Risk: 1 in 125,000
Junctional Epidermolysis Bullosa (<i>ITGB4</i> - Related)	ITGB4	AR	Reduced Risk	Personalized Residual Risk: 1 in 2,400
Junctional Epidermolysis Bullosa (<i>LAMA3</i> - Related)	LAMA3	AR	Reduced Risk	Personalized Residual Risk: 1 in 21,000
Junctional Epidermolysis Bullosa (<i>LAMB3</i> - Related)	LAMB3	AR	Reduced Risk	Personalized Residual Risk: 1 in 1,900
Junctional Epidermolysis Bullosa (<i>LAMC2</i> - Related)	LAMC2	AR	Reduced Risk	Personalized Residual Risk: 1 in 77,000
Kohlschutter-Tonz Syndrome	ROGDI	AR	Reduced Risk	Personalized Residual Risk: 1 in 2,300
Krabbe Disease	GALC	AR	Reduced Risk	Personalized Residual Risk: 1 in 860
Lamellar Ichthyosis, Type 1	TGM1	AR	Reduced Risk	Personalized Residual Risk: 1 in 1,500
Laron Dwarfism	GHR	AR	Reduced Risk	Personalized Residual Risk: 1 in 6,700
Leber Congenital Amaurosis 10 and Other CEP290-Related Ciliopathies	CEP290	AR	Reduced Risk	Personalized Residual Risk: 1 in 1,100
Leber Congenital Amaurosis 13	RDH12	AR	Reduced Risk	Personalized Residual Risk: 1 in 5,500
Leber Congenital Amaurosis 15 / Retinitis Pigmentosa 14	TULP1	AR	Reduced Risk	Personalized Residual Risk: 1 in 2,800
Leber Congenital Amaurosis 2 / Retinitis Pigmentosa 20	RPE65	AR	Reduced Risk	Personalized Residual Risk: 1 in 2,500
Leber Congenital Amaurosis 4	AIPL1	AR	Reduced Risk	Personalized Residual Risk: 1 in 2,100
Leber Congenital Amaurosis 5	LCA5	AR	Reduced Risk	Personalized Residual Risk: 1 in 14,000
Leber Congenital Amaurosis 8 / Retinitis Pigmentosa 12 / Pigmented Paravenous Chorioretinal Atrophy	CRB1	AR	Reduced Risk	Personalized Residual Risk: 1 in 990
Leigh Syndrome (<i>NDUFS7</i> -Related)	NDUFS7	AR	Reduced Risk	Personalized Residual Risk: 1 in 26,000
Leigh Syndrome (<i>SURF1</i> -Related)	SURF1	AR	Reduced Risk	Personalized Residual Risk: 1 in 4,400
Leigh Syndrome, French-Canadian Type	LRPPRC	AR	Reduced Risk	Personalized Residual Risk: 1 in 32,000
Lethal Congenital Contracture Syndrome 1 / Lethal Arthrogryposis with Anterior Horn Cell Disease	GLE1	AR	Reduced Risk	Personalized Residual Risk: 1 in 10,000
Lethal Congenital Contracture Syndrome 2	ERBB3	AR	Reduced Risk	Personalized Residual Risk: 1 in 96,000
Lethal Congenital Contracture Syndrome 3	PIP5K1C	AR	Reduced Risk	Personalized Residual Risk: 1 in 318,000
Leukoencephalopathy with Vanishing White Matter	EIF2B5	AR	Reduced Risk	Personalized Residual Risk: 1 in 2,300
Limb-Girdle Muscular Dystrophy, Type 2A	CAPN3	AR	Reduced Risk	Personalized Residual Risk: 1 in 960
Limb-Girdle Muscular Dystrophy, Type 2B	DYSF	AR	Reduced Risk	Personalized Residual Risk: 1 in 1,100
Limb-Girdle Muscular Dystrophy, Type 2C	SGCG	AR	Reduced Risk	Personalized Residual Risk: 1 in 4,900
Limb-Girdle Muscular Dystrophy, Type 2D	SGCA	AR	Reduced Risk	Personalized Residual Risk: 1 in 3,500
Limb-Girdle Muscular Dystrophy, Type 2E	SGCB	AR	Reduced Risk	Personalized Residual Risk: 1 in 31,000
Limb-Girdle Muscular Dystrophy, Type 2F	SGCD	AR	Reduced Risk	Personalized Residual Risk: 1 in 52,000
Limb-Girdle Muscular Dystrophy, Type 2H	TRIM32	AR	Reduced Risk	Personalized Residual Risk: 1 in 10,000
Limb-Girdle Muscular Dystrophy, Type 21	FKRP	AR	Reduced Risk	Personalized Residual Risk: 1 in 1,400
Limb-Girdle Muscular Dystrophy, Type 2L	ANO5	AR	Reduced Risk	Personalized Residual Risk: 1 in 660
Lipoamide Dehydrogenase Deficiency	DLD	AR	Reduced Risk	Personalized Residual Risk: 1 in 14,000
Lipoid Adrenal Hyperplasia	STAR	AR	Reduced Risk	Personalized Residual Risk: 1 in 3,600
Lipoprotein Lipase Deficiency	LPL	AR	Reduced Risk	Personalized Residual Risk: 1 in 2,400
Long-Chain 3-Hydroxyacyl-CoA Dehydrogenase Deficiency	HADHA	AR	Reduced Risk	Personalized Residual Risk: 1 in 5,900
Lowe Syndrome	OCRL	XL	Reduced Risk	Personalized Residual Risk: 1 in 1,375,000
Lysinuric Protein Intolerance	SLC7A7	AR	Reduced Risk	Personalized Residual Risk: 1 in 3,000
Malonyl-CoA Decarboxylase Deficiency	MLYCD	AR	Reduced Risk	Personalized Residual Risk: 1 in 2,800
Maple Syrup Urine Disease, Type 1a	BCKDHA	AR	Reduced Risk	Personalized Residual Risk: 1 in 5,100
Maple Syrup Urine Disease, Type 1b	<i>BCKDHB</i>	AR	Reduced Risk	Personalized Residual Risk: 1 in 1,100






Meckel Syndrome 1 / Bardet-Biedl Syndrome 13	MKS1	AR	Reduced Risk	Personalized Residual Risk: 1 in 1,700
Medium Chain Acyl-CoA Dehydrogenase Deficiency	ACADM	AR	Reduced Risk	Personalized Residual Risk: 1 in 1,800
MEDNIK Syndrome	AP1S1	AR	Reduced Risk	Personalized Residual Risk: 1 in 211,000
Megalencephalic Leukoencephalopathy with Subcortical Cysts	MLC1	AR	Reduced Risk	Personalized Residual Risk: 1 in 4,300
Megaloblastic Anemia 1	AMN	AR	Reduced Risk	Personalized Residual Risk: 1 in 6,300
Menkes Disease	ATP7A	XL	Reduced Risk	Personalized Residual Risk: 1 in 172,000
Metachromatic Leukodystrophy	ARSA	AR	Reduced Risk	Personalized Residual Risk: 1 in 1,000
Methionine Adenosyltransferase I/III Deficiency	MAT1A	AR	Reduced Risk	Personalized Residual Risk: 1 in 1,900
Methylmalonic Acidemia (<i>MMAA</i> -Related)	MMAA	AR	Reduced Risk	Personalized Residual Risk: 1 in 15,000
Methylmalonic Acidemia (<i>MMAB</i> -Related)	MMAB	AR	Reduced Risk	Personalized Residual Risk: 1 in 12,000
Methylmalonic Acidemia (<i>MUT</i> -Related)	MUT	AR	Reduced Risk	Personalized Residual Risk: 1 in 1,300
Methylmalonic Aciduria and Homocystinuria, Cobalamin C Type	ММАСНС	AR	Reduced Risk	Personalized Residual Risk: 1 in 6,800
Methylmalonic Aciduria and Homocystinuria, Cobalamin D Type	MMADHC	AR	Reduced Risk	Personalized Residual Risk: 1 in 219,000
Methylmalonic Aciduria and Homocystinuria, Cobalamin F Type	LMBRD1	AR	Reduced Risk	Personalized Residual Risk: 1 in 6,600
Methylmalonyl-CoA Epimerase Deficiency	MCEE	AR	Reduced Risk	Personalized Residual Risk: 1 in 98,000
Microphthalmia / Anophthalmia	VSX2	AR	Reduced Risk	Personalized Residual Risk: 1 in 40,000
Mitochondrial Complex I Deficiency (<i>ACAD9</i> - Related)	ACAD9	AR	Reduced Risk	Personalized Residual Risk: 1 in 1,800
Mitochondrial Complex I Deficiency (<i>NDUFA11</i> - Related)	NDUFA11	AR	Reduced Risk	Personalized Residual Risk: 1 in 414,000
Mitochondrial Complex I Deficiency (<i>NDUFAF5</i> - Related)	NDUFAF5	AR	Reduced Risk	Personalized Residual Risk: 1 in 98,000
Mitochondrial Complex I Deficiency (<i>NDUFS6</i> - Related)	NDUFS6	AR	Reduced Risk	Personalized Residual Risk: 1 in 353,000
Mitochondrial Complex I Deficiency (<i>NDUFV1</i> - Related)	NDUFV1	AR	Reduced Risk	Personalized Residual Risk: 1 in 870
Mitochondrial Complex I Deficiency / Leigh Syndrome (FOXRED1-Related)	FOXRED1	AR	Reduced Risk	Personalized Residual Risk: 1 in 13,000
Mitochondrial Complex I Deficiency / Leigh Syndrome (<i>NDUFAF2</i> -Related)	NDUFAF2	AR	Reduced Risk	Personalized Residual Risk: 1 in 168,000
Mitochondrial Complex I Deficiency / Leigh Syndrome (<i>NDUFS4</i> -Related)	NDUFS4	AR	Reduced Risk	Personalized Residual Risk: 1 in 41,000
Mitochondrial Complex IV Deficiency (<i>COX20</i> -related)	COX20	AR	Reduced Risk	Personalized Residual Risk: 1 in 42,000
Mitochondrial Complex IV Deficiency (COX6B1-related)	COX6B1	AR	Reduced Risk	Personalized Residual Risk: 1 in 1,116,000
Mitochondrial Complex IV Deficiency (APOPT1- Related)	APOPT1	AR	Reduced Risk	Personalized Residual Risk: 1 in 9,200
Mitochondrial Complex IV Deficiency (<i>PET100</i> -Related)	PET100	AR	Reduced Risk	Personalized Residual Risk: 1 in 469,000
Mitochondrial Complex IV Deficiency (SCO1-related)	SCO1	AR	Reduced Risk	Personalized Residual Risk: 1 in 13,000
Mitochondrial Complex IV Deficiency / Leigh Syndrome (<i>COX10</i> -Related)	COX10	AR	Reduced Risk	Personalized Residual Risk: 1 in 9,200
Mitochondrial DNA Depletion Syndrome 2	TK2	AR	Reduced Risk	Personalized Residual Risk: 1 in 4,900
Mitochondrial DNA Depletion Syndrome 3	DGUOK	AR	Reduced Risk	Personalized Residual Risk: 1 in 5,200
Mitochondrial DNA Depletion Syndrome 4A and B and other <i>POLG</i> -Related Disorders	POLG	AR	Reduced Risk	Personalized Residual Risk: 1 in 320
Mitochondrial DNA Depletion Syndrome 5	SUCLA2	AR	Reduced Risk	Personalized Residual Risk: 1 in 78,000
Mitochondrial DNA Depletion Syndrome 6 / Navajo Neurohepatopathy	MPV17	AR	Reduced Risk	Personalized Residual Risk: 1 in 4,400
Mitochondrial Myopathy and Sideroblastic Anemia 1	PUS1	AR	Reduced Risk	Personalized Residual Risk: 1 in 449,000
Mitochondrial Trifunctional Protein Deficiency HADHB-Related)	HADHB	AR	Reduced Risk	Personalized Residual Risk: 1 in 3,000
Molybdenum Cofactor Deficiency A	MOCS1	AR	Reduced Risk	Personalized Residual Risk: 1 in 4,700





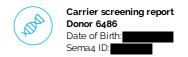
GNPTG MCOLN1 IDUA IDS SGSH NAGLU HGSNAT GNS GALNS	AR AR AR XL AR AR AR AR AR	Reduced Risk	Personalized Residual Risk: 1 in 68,000 Personalized Residual Risk: 1 in 9,400 Personalized Residual Risk: 1 in 3,300 Personalized Residual Risk: 1 in 76,000 Personalized Residual Risk: 1 in 2,700
IDUA IDS SGSH NAGLU HGSNAT GNS GALNS	AR XL AR AR AR	Reduced Risk Reduced Risk Reduced Risk Reduced Risk	Personalized Residual Risk: 1 in 3,300 Personalized Residual Risk: 1 in 76,000
IDS SGSH NAGLU HGSNAT GNS GALNS	XL AR AR AR	Reduced Risk Reduced Risk Reduced Risk	Personalized Residual Risk: 1 in 76,000
SGSH NAGLU HGSNAT GNS GALNS	AR AR AR	Reduced Risk Reduced Risk	
NAGLU HGSNAT GNS GALNS	AR AR	Reduced Risk	Personalized Residual Risk: 1 in 2,700
HGSNAT GNS GALNS	AR		
GNS GALNS			Personalized Residual Risk: 1 in 950
GALNS	AR	Reduced Risk	Personalized Residual Risk: 1 in 3,200
		Reduced Risk	Personalized Residual Risk: 1 in 137,000
CL Dr	AR	Reduced Risk	Personalized Residual Risk: 1 in 690
GLB1	AR	Reduced Risk	Personalized Residual Risk: 1 in 1,700
HYAL1	AR	Reduced Risk	Personalized Residual Risk: 1 in 149,000
ARSB	AR	Reduced Risk	Personalized Residual Risk: 1 in 1,300
GUSB	AR	Reduced Risk	Personalized Residual Risk: 1 in 1,600
TRIM37	AR	Reduced Risk	Personalized Residual Risk: 1 in 31,000
PIGN	AR	Reduced Risk	Personalized Residual Risk: 1 in 2,800
CHRNG	AR	Reduced Risk	Personalized Residual Risk: 1 in 9,900
SUMF1	AR	Reduced Risk	Personalized Residual Risk: 1 in 69,000
POMGNT1	AR	Reduced Risk	Personalized Residual Risk: 1 in 4,200
TYMP	AR	Reduced Risk	Personalized Residual Risk: 1 in 2,100
MTM1	XL	Reduced Risk	Personalized Residual Risk: 1 in 192,000
NAGS	AR	Reduced Risk	Personalized Residual Risk: 1 in 3,200
NEB	AR	Reduced Risk	Personalized Residual Risk: 1 in 2,400
AVPR2	XL	Reduced Risk	Personalized Residual Risk: 1 in 471,000
AQP2	AR	Reduced Risk	Personalized Residual Risk: 1 in 3,400
INVS	AR	Reduced Risk	Personalized Residual Risk: 1 in 56,000
NPHS1	AR	Reduced Risk	Personalized Residual Risk: 1 in 920
NPHS2	AR	Reduced Risk	Personalized Residual Risk: 1 in 780
FOLR1	AR	Reduced Risk	Personalized Residual Risk: 1 in 5,300
PLAA	AR	Reduced Risk	Personalized Residual Risk: 1 in 229,000
CLN3	AR	Reduced Risk	Personalized Residual Risk: 1 in 9,200
CLN5	AR	Reduced Risk	Personalized Residual Risk: 1 in 4,300
CLN6	AR	Reduced Risk	Personalized Residual Risk: 1 in 8,600
CLN8	AR	Reduced Risk	Personalized Residual Risk: 1 in 3,100
MFSD8	AR	Reduced Risk	Personalized Residual Risk: 1 in 6,200
PPT1	AR	Reduced Risk	Personalized Residual Risk: 1 in 7,500
TPP1	AR	Reduced Risk	Personalized Residual Risk: 1 in 6,300
SMPD1	AR	Reduced Risk	Personalized Residual Risk: 1 in 1,800
NPC1	AR	Reduced Risk	Personalized Residual Risk: 1 in 690
NPC2	AR	Reduced Risk	Personalized Residual Risk: 1 in 6,600
NBN	AR	Reduced Risk	Personalized Residual Risk: 1 in 14,000
GJB2	AR	Reduced Risk	Personalized Residual Risk: 1 in 600
TYR	AR	Reduced Risk	Personalized Residual Risk: 1 in 240
	ARSB GUSB TRIM37 PIGN CHRNG SUMF1 POMGNT1 TYMP MTM1 NAGS NEB AVPR2 AOP2 INVS NPHS1 NPHS2 FOLR1 PLAA CLN3 CLN5 CLN6 CLN8 MFSD8 PPT1 TPP1 SMPD1 NPC1 NPC2 NBN GJB2	HYAL1 AR ARSB AR GUSB AR TRIM37 AR PIGN AR CHRNG AR SUMF1 AR POMGNT1 AR TYMP AR MTM1 XL NAGS AR NEB AR AVPR2 XL AOP2 AR INVS AR NPHS1 AR NPHS2 AR FOLR1 AR PLAA AR CLN3 AR CLN4 AR CLN5 AR CLN6 AR CLN8 AR PPT1 AR NPC1 AR NBN AR NBN AR TYR AR	HYAL1ARReduced RiskARSBARReduced RiskGUSBARReduced RiskTRIM37ARReduced RiskPIGNARReduced RiskCHRNGARReduced RiskSUMF1ARReduced RiskPOMGNT2ARReduced RiskTYMPARReduced RiskMTM1XLReduced RiskNAGSARReduced RiskNEBARReduced RiskAVPR2XLReduced RiskINVSARReduced RiskNPHS1ARReduced RiskNPHS2ARReduced RiskNPHS2ARReduced RiskFOLR1ARReduced RiskCLN3ARReduced RiskCLN3ARReduced RiskCLN5ARReduced RiskCLN6ARReduced RiskCLN8ARReduced RiskMFSD8ARReduced RiskMFSD8ARReduced RiskNPD1ARReduced RiskNPD1ARReduced RiskNPC1ARReduced RiskNBNARReduced RiskNBNARReduced RiskTYRARReduced Risk






Odonto-Onycho-Dermal Dysplasia / Schopf- Schulz-Passarge Syndrome	WNT10A	AR	Reduced Risk	Personalized Residual Risk: 1 in 1,900
Omenn Syndrome (<i>RAG2</i> -Related)	RAG2	AR	Reduced Risk	Personalized Residual Risk: 1 in 17,000
Omenn Syndrome / Severe Combined Immunodeficiency, Athabaskan-Type	DCLRE1C	AR	Reduced Risk	Personalized Residual Risk: 1 in 5,500
Omenn Syndrome and other <i>RAG1</i> -Related Disorders	RAG1	AR	Reduced Risk	Personalized Residual Risk: 1 in 850
Ornithine Aminotransferase Deficiency	OAT	AR	Reduced Risk	Personalized Residual Risk: 1 in 6,400
Ornithine Transcarbamylase Deficiency	ОТС	XL	Reduced Risk	Personalized Residual Risk: 1 in 103,000
Osteogenesis Imperfecta, Type XI	FKBP10	AR	Reduced Risk	Personalized Residual Risk: 1 in 9,500
Osteopetrosis 1	TCIRG1	AR	Reduced Risk	Personalized Residual Risk: 1 in 4,700
Osteopetrosis 8	SNX10	AR	Reduced Risk	Personalized Residual Risk: 1 in 16,000
Otospondylomegaepiphyseal Dysplasia / Deafness / Fibrochondrogenesis 2	COL11A2	AR	Reduced Risk	Personalized Residual Risk: 1 in 2,700
Papillon-Lefevre Syndrome	CTSC	AR	Reduced Risk	Personalized Residual Risk: 1 in 5,000
Pendred Syndrome	SLC26A4	AR	Reduced Risk	Personalized Residual Risk: 1 in 390
Peroxisome Biogenesis Disorder 3A and 3B	PEX12	AR	Reduced Risk	Personalized Residual Risk: 1 in 30,000
Peroxisome Biogenesis Disorder 7A and 7B	PEX26	AR	Reduced Risk	Personalized Residual Risk: 1 in 70,000
Phenylalanine Hydroxylase Deficiency	PAH	AR	Reduced Risk	Personalized Residual Risk: 1 in 340
Polycystic Kidney Disease, Autosomal Recessive	PKHD1	AR	Reduced Risk	Personalized Residual Risk: 1 in 450
Polyglandular Autoimmune Syndrome, Type 1	AIRE	AR	Reduced Risk	Personalized Residual Risk: 1 in 5,300
Pontocerebellar Hypoplasia, Type 1A	VRK1	AR	Reduced Risk	Personalized Residual Risk: 1 in 25,000
Pontocerebellar Hypoplasia, Type 1B	EXOSC3	AR	Reduced Risk	Personalized Residual Risk: 1 in 10,000
Pontocerebellar Hypoplasia, Type 2A and Type 4	TSEN54	AR	Reduced Risk	Personalized Residual Risk: 1 in 4,700
Pontocerebellar Hypoplasia, Type 2E	VPS53	AR	Reduced Risk	Personalized Residual Risk: 1 in 139,000
Pontocerebellar Hypoplasia, Type 6	RARS2	AR	Reduced Risk	Personalized Residual Risk: 1 in 8,600
Primary Carnitine Deficiency	SLC22A5	AR	Reduced Risk	Personalized Residual Risk: 1 in 1,500
Primary Ciliary Dyskinesia (<i>CCDC103</i> -Related)	CCDC103	AR	Reduced Risk	Personalized Residual Risk: 1 in 27,000
Primary Ciliary Dyskinesia (<i>CCDC151</i> -Related)	CCDC151	AR	Reduced Risk	Personalized Residual Risk: 1 in 59,000
Primary Ciliary Dyskinesia (<i>CCDC39</i> -Related)	CCDC39	AR	Reduced Risk	Personalized Residual Risk: 1 in 12,000
Primary Ciliary Dyskinesia (<i>DNAH5</i> -Related)	DNAH5	AR	Reduced Risk	Personalized Residual Risk: 1 in 1,500
Primary Ciliary Dyskinesia (<i>DNAI1</i> -Related)	DNAI1	AR	Reduced Risk	Personalized Residual Risk: 1 in 5,000
Primary Ciliary Dyskinesia (<i>DNAI2</i> -Related)	DNAI2	AR	Reduced Risk	Personalized Residual Risk: 1 in 76,000
Primary Ciliary Dyskinesia (<i>RSPHg</i> -Related)	RSPH9	AR	Reduced Risk	Personalized Residual Risk: 1 in 253,000
Primary Coenzyme Q10 Deficiency 7	COQ4	AR	Reduced Risk	Personalized Residual Risk: 1 in 12,000
Primary Congenital Glaucoma 3A	CYP1B1	AR	Reduced Risk	Personalized Residual Risk: 1 in 880
Primary Hyperoxaluria, Type 1	AGXT	AR	Reduced Risk	Personalized Residual Risk: 1 in 1,900
Primary Hyperoxaluria, Type 2	GRHPR	AR	Reduced Risk	Personalized Residual Risk: 1 in 11,000
Primary Hyperoxaluria, Type 3	HOGA1	AR	Reduced Risk	Personalized Residual Risk: 1 in 2,400
Progressive Cerebello-Cerebral Atrophy	SEPSECS	AR	Reduced Risk	Personalized Residual Risk: 1 in 6,400
Progressive Familial Intrahepatic Cholestasis, Type 2	ABCB11	AR	Reduced Risk	Personalized Residual Risk: 1 in 950
Progressive Myoclonic Epilepsy, Type 1B	PRICKLE1	AR	Reduced Risk	Personalized Residual Risk: 1 in 98,000
Progressive Pseudorheumatoid Dysplasia	WISP3	AR	Reduced Risk	Personalized Residual Risk: 1 in 5,600
Prolidase Deficiency	PEPD	AR	Reduced Risk	Personalized Residual Risk: 1 in 30,000
Propionic Acidemia (<i>PCCA</i> -Related)	PCCA	AR	Reduced Risk	Personalized Residual Risk: 1 in 2,600
Propionic Acidemia (<i>PCCB</i> -Related)	PCCB	AR	Reduced Risk	Personalized Residual Risk: 1 in 12,000
Pulmonary Surfactant Dysfunction	ABCA3	AR	Reduced Risk	Personalized Residual Risk: 1 in 1,200
Pycnodysostosis	CTSK	AR	Reduced Risk	Personalized Residual Risk: 1 in 5,100
Pyridoxamine 5'-Phosphate Oxidase Deficiency	PNPO	AR	Reduced Risk	Personalized Residual Risk: 1 in 10,000
Pyridoxine-Dependent Epilepsy	ALDH7A1	AR	Reduced Risk	Personalized Residual Risk: 1 in 1,100





Pyruvate Carboxylase Deficiency	PC	AR	Reduced Risk	Personalized Residual Risk: 1 in 8,000
Pyruvate Dehydrogenase E1-Alpha Deficiency	PDHA1	XL	Reduced Risk	Personalized Residual Risk: 1 in 139,000
Pyruvate Dehydrogenase E1-Beta Deficiency	PDHB	AR	Reduced Risk	Personalized Residual Risk: 1 in 15,000
Renal Tubular Acidosis and Deafness	ATP6V1B1	AR	Reduced Risk	Personalized Residual Risk: 1 in 6,600
Retinitis Pigmentosa 25	EYS	AR	Reduced Risk	Personalized Residual Risk: 1 in 1,800
Retinitis Pigmentosa 26	CERKL	AR	Reduced Risk	Personalized Residual Risk: 1 in 13,000
Retinitis Pigmentosa 28	FAM161A	AR	Reduced Risk	Personalized Residual Risk: 1 in 34,000
Retinitis Pigmentosa 36	PRCD	AR	Reduced Risk	Personalized Residual Risk: 1 in 304,000
Retinitis Pigmentosa 59	DHDDS	AR	Reduced Risk	Personalized Residual Risk: 1 in 601,000
Retinitis Pigmentosa 64 / Bardet-Biedl Syndrome 21 / Cone-Rod Dystrophy 16	C8ORF37	AR	Reduced Risk	Personalized Residual Risk: 1 in 168,000
Rh Deficiency Syndrome	RHAG	AR	Reduced Risk	Personalized Residual Risk: 1 in 46,000
Rhizomelic Chondrodysplasia Punctata, Type 1	PEX7	AR	Reduced Risk	Personalized Residual Risk: 1 in 10,000
Rhizomelic Chondrodysplasia Punctata, Type 3	AGPS	AR	Reduced Risk	Personalized Residual Risk: 1 in 620,000
Roberts Syndrome	ESCO2	AR	Reduced Risk	Personalized Residual Risk: 1 in 139,000
Salla Disease	SLC17A5	AR	Reduced Risk	Personalized Residual Risk: 1 in 8,400
Salt and Pepper Developmental Regression Syndrome	ST3GAL5	AR	Reduced Risk	Personalized Residual Risk: 1 in 25,000
Sandhoff Disease	HEXB	AR	Reduced Risk	Personalized Residual Risk: 1 in 1,800
Schimke Immunoosseous Dysplasia	SMARCAL1	AR	Reduced Risk	Personalized Residual Risk: 1 in 3,800
Seckel Syndrome 5 / Microcephaly 9	CEP152	AR	Reduced Risk	Personalized Residual Risk: 1 in 1,700
Segawa Syndrome	TH	AR	Reduced Risk	Personalized Residual Risk: 1 in 6,100
Sepiapterin Reductase Deficiency	SPR	AR	Reduced Risk	Personalized Residual Risk: 1 in 35,000
Severe Combined Immunodeficiency (<i>IL7R</i> -Related)	IL7R	AR	Reduced Risk	Personalized Residual Risk: 1 in 20,000
Severe Combined Immunodeficiency (JAK3-Related)	JAK3	AR	Reduced Risk	Personalized Residual Risk: 1 in 2,100
Severe Combined Immunodeficiency (PTPRC-Related)	PTPRC	AR	Reduced Risk	Personalized Residual Risk: 1 in 8,500
Severe Congenital Neutropenia 4	G6PC3	AR	Reduced Risk	Personalized Residual Risk: 1 in 10,000
Severe Neonatal Hyperparathyroidism	CASR	AR	Reduced Risk	Personalized Residual Risk: 1 in 2,700
Short Stature, Onychodysplasia, Facial Dysmorphism, and Hypotrichosis Short-Chain Acyl-CoA Dehydrogenase	POC1A	AR	Reduced Risk	Personalized Residual Risk: 1 in 108,000
Deficiency	ACADS	AR	Reduced Risk	Personalized Residual Risk: 1 in 660
Shwachman-Diamond Syndrome	SBDS	AR	Reduced Risk	Personalized Residual Risk: 1 in 1,700
Sialidosis, Type I and Type II	NEU1	AR	Reduced Risk	Personalized Residual Risk: 1 in 2,000
Sjogren-Larsson Syndrome	ALDH3A2	AR	Reduced Risk	Personalized Residual Risk: 1 in 5,500
Smith-Lemli-Opitz Syndrome	DHCR7	AR	Reduced Risk	Personalized Residual Risk: 1 in 750
Spastic Paraplegia 15	ZFYVE26	AR	Reduced Risk	Personalized Residual Risk: 1 in 46,000
Spastic Tetraplegia, Thin Corpus Callosum, and Progressive Microcephaly	SLC1A4	AR	Reduced Risk	Personalized Residual Risk: 1 in 855,000
Spherocytosis, Type 5	EPB42	AR	Reduced Risk	Personalized Residual Risk: 1 in 3,200
Spinal Muscular Atrophy	SMN1	AR	Reduced Risk	SMN1 copy number: 2 SMN2 copy number: 1 c.*3+80T>G: Negative SMN1 Sequencing: Negative Personalized Residual Risk: 1 in 1,107
Spinal Muscular Atrophy with Respiratory Distress 1 / Charcot-Marie-Tooth Disease, Type PS	IGHMBP2	AR	Reduced Risk	Personalized Residual Risk: 1 in 1,200
Spinocerebellar Ataxia with Axonal Neuropathy 3	COA7	AR	Reduced Risk	Personalized Residual Risk: 1 in 12,000
Spondylocostal Dysostosis 1	DLL3	AR	Reduced Risk	Personalized Residual Risk: 1 in 7,200
Spondylometaepiphyseal Dysplasia (<i>DDR2</i> - Related)	DDR2	AR	Reduced Risk	Personalized Residual Risk: 1 in 236,000
	MESP2		Reduced Risk	Personalized Residual Risk: 1 in 382,000





Steel Syndrome	COL27A1	AR	Reduced Risk	Personalized Residual Risk: 1 in 93,000
Stuve-Wiedemann Syndrome	LIFR	AR	Reduced Risk	Personalized Residual Risk: 1 in 6,000
Sulfate Transporter-Related Osteochondrodysplasia	SLC26A2	AR	Reduced Risk	Personalized Residual Risk: 1 in 1,800
Tay-Sachs Disease	HEXA	AR	Reduced Risk	Personalized Residual Risk: 1 in 1,400
Thiamine-Responsive Megaloblastic Anemia Syndrome	SLC19A2	AR	Reduced Risk	Personalized Residual Risk: 1 in 11,000
Thyroid Dyshormonogenesis 1	SLC5A5	AR	Reduced Risk	Personalized Residual Risk: 1 in 45,000
Thyroid Dyshormonogenesis 2A	TPO	AR	Reduced Risk	Personalized Residual Risk: 1 in 910
Thyroid Dyshormonogenesis 3	TG	AR	Reduced Risk	Personalized Residual Risk: 1 in 850
Thyroid Dyshormonogenesis 4	IYD	AR	Reduced Risk	Personalized Residual Risk: 1 in 1,800
Thyroid Dyshormonogenesis 5	DUOXA2	AR	Reduced Risk	Personalized Residual Risk: 1 in 29,000
Thyroid Dyshormonogenesis 6	DUOX2	AR	Reduced Risk	Personalized Residual Risk: 1 in 190
Trichohepatoenteric Syndrome 1	TTC37	AR	Reduced Risk	Personalized Residual Risk: 1 in 14,000
Tyrosinemia, Type I	FAH	AR	Reduced Risk	Personalized Residual Risk: 1 in 1,900
Tyrosinemia, Type II	TAT	AR	Reduced Risk	Personalized Residual Risk: 1 in 4,800
Tyrosinemia, Type III	HPD	AR	Reduced Risk	Personalized Residual Risk: 1 in 266,000
Usher Syndrome, Type IB	MYO7A	AR	Reduced Risk	Personalized Residual Risk: 1 in 1,000
Usher Syndrome, Type IC	USH1C	AR	Reduced Risk	Personalized Residual Risk: 1 in 1,600
Usher Syndrome, Type ID	CDH23	AR	Reduced Risk	Personalized Residual Risk: 1 in 1,400
Usher Syndrome, Type IF	PCDH15	AR	Reduced Risk	Personalized Residual Risk: 1 in 3,800
Usher Syndrome, Type IIA	USH2A	AR	Reduced Risk	Personalized Residual Risk: 1 in 290
Usher Syndrome, Type III	CLRN1	AR	Reduced Risk	Personalized Residual Risk: 1 in 1,300
Very Long Chain Acyl-CoA Dehydrogenase Deficiency	ACADVL	AR	Reduced Risk	Personalized Residual Risk: 1 in 920
Vitamin D-Dependent Rickets, Type I	CYP27B1	AR	Reduced Risk	Personalized Residual Risk: 1 in 7,900
Vitamin D-Resistant Rickets, Type IIA	VDR	AR	Reduced Risk	Personalized Residual Risk: 1 in 17,000
Walker-Warburg Syndrome and Other <i>FKTN</i> - Related Dystrophies	FKTN	AR	Reduced Risk	Personalized Residual Risk: 1 in 4,200
Werner Syndrome	WRN	AR	Reduced Risk	Personalized Residual Risk: 1 in 9,200
Wilson Disease	ATP7B	AR	Reduced Risk	Personalized Residual Risk: 1 in 350
Wiskott-Aldrich Syndrome (<i>WAS</i> -Related)	WAS	XL	Reduced Risk	Personalized Residual Risk: 1 in 1,203,000
Wolcott-Rallison Syndrome	EIF2AK3	AR	Reduced Risk	Personalized Residual Risk: 1 in 22,000
Wolman Disease / Cholesteryl Ester Storage Disease	LIPA	AR	Reduced Risk	Personalized Residual Risk: 1 in 3,200
Woodhouse-Sakati Syndrome	DCAF17	AR	Reduced Risk	Personalized Residual Risk: 1 in 81,000
X-Linked Juvenile Retinoschisis	RS1	XL	Reduced Risk	Personalized Residual Risk: 1 in 40,000
X-Linked Severe Combined Immunodeficiency	IL2RG	XL	Reduced Risk	Personalized Residual Risk: 1 in 250,000
Xeroderma Pigmentosum (<i>POLH</i> -Related)	POLH	AR	Reduced Risk	Personalized Residual Risk: 1 in 5,900
Xeroderma Pigmentosum, Group A	XPA	AR	Reduced Risk	Personalized Residual Risk: 1 in 11,000
Xeroderma Pigmentosum, Group C	XPC	AR	Reduced Risk	Personalized Residual Risk: 1 in 12,000
Xeroderma Pigmentosum, Group G	ERCC5	AR	Reduced Risk	Personalized Residual Risk: 1 in 3,000
Zellweger Syndrome Spectrum (<i>PEX10</i> -Related)	PEX10	AR	Reduced Risk	Personalized Residual Risk: 1 in 6,300
Zellweger Syndrome Spectrum (<i>PEX1</i> -Related)	PEX1	AR	Reduced Risk	Personalized Residual Risk: 1 in 2,000
Zellweger Syndrome Spectrum (<i>PEX2</i> -Related)	PEX2	AR	Reduced Risk	Personalized Residual Risk: 1 in 77,000
Zellweger Syndrome Spectrum (<i>PEX6</i> -Related)	PEX6	AR	Reduced Risk	Personalized Residual Risk: 1 in 1,600


AR=Autosomal recessive; XL=X-linked

Test methods and comments

Genomic DNA isolated from this patient was analyzed by one or more of the following methodologies, as applicable:

Fragile X CGG Repeat Analysis (Analytical Detection Rate >99%)





PCR amplification using Asuragen, Inc. AmplideX[®] FMR1 PCR reagents followed by capillary electrophoresis for allele sizing was performed. Samples positive for FMR1 CGG repeats in the premutation and full mutation size range were further analyzed by Southern blot analysis to assess the size and methylation status of the FMR1 CGG repeat.

Genotyping (Analytical Detection Rate >99%)

Multiplex PCR amplification and allele specific primer extension analyses using the MassARRAY[®] System were used to identify certain recurrent variants that are complex in nature or are present in low copy repeats. Rare sequence variants may interfere with assay performance.

Multiplex Ligation-Dependent Probe Amplification (MLPA) (Analytical Detection Rate >99%)

 $MLPA^{\otimes}$ probe sets and reagents from MRC-Holland were used for copy number analysis of specific targets versus known control samples. False positive or negative results may occur due to rare sequence variants in target regions detected by MLPA probes. Analytical sensitivity and specificity of the MLPA method are both 99%.

For alpha thalassemia, the copy numbers of the *HBA1* and *HBA2* genes were analyzed. Alpha-globin gene deletions, triplications, and the Constant Spring (CS) mutation are assessed. This test is expected to detect approximately 90% of all alpha-thalassemia mutations, varying by ethnicity. carriers of alpha-thalassemia with three or more *HBA* copies on one chromosome, and one or no copies on the other chromosome, may not be detected. With the exception of triplications, other benign alpha-globin gene polymorphisms will not be reported. Analyses of *HBA1* and *HBA2* are performed in association with long-range PCR of the coding regions followed by short-read sequencing.

For Duchenne muscular dystrophy, the copy numbers of all *DMD* exons were analyzed. Potentially pathogenic single exon deletions and duplications are confirmed by a second method. Analysis of *DMD* is performed in association with sequencing of the coding regions.

For congenital adrenal hyperplasia, the copy number of the *CYP21A2* gene was analyzed. This analysis can detect large deletions typically due to unequal meiotic crossing-over between *CYP21A2* and the pseudogene *CYP21A1P*. Classic 30-kb deletions make up approximately 20% of *CYP21A2* pathogenic alleles. This test may also identify certain point mutations in *CYP21A2* caused by gene conversion events between *CYP21A2* and *CYP21A1P*. Some carriers may not be identified by dosage sensitive methods as this testing cannot detect individuals with two copies (duplication) of the *CYP21A2* gene on one chromosome and loss of *CYP21A2* (deletion) on the other chromosome. Analysis of *CYP21A2* is performed in association with long-range PCR of the coding regions followed by short-read sequencing.

For spinal muscular atrophy (SMA), the copy numbers of the *SMN1* and *SMN2* genes were analyzed. The individual dosage of exons 7 and 8 as well as the combined dosage of exons 1, 4, 6 and 8 of *SMN1* and *SMN2* were assessed. Copy number gains and losses can be detected with this assay. Depending on ethnicity, 6 - 29 % of carriers will not be identified by dosage sensitive methods as this testing cannot detect individuals with two copies (duplication) of the *SMN1* gene on one chromosome and loss of *SMN1* (deletion) on the other chromosome (silent 2+0 carrier) or individuals that carry an intragenic mutation in *SMN1*. Please also note that 2% of individuals diagnosed with SMA have a causative *SMN1* variant that occurred *de novo*, and therefore cannot be picked up by carrier screening in the parents. Analysis of *SMN1* is performed in association with short-read sequencing of exons 2a-7, followed by confirmation using long-range PCR (described below).

The presence of the c.*3+80T>G (chr5:70,247,901T>G) variant allele in an individual with Ashkenazi Jewish or Asian ancestry is typically indicative of a duplication of *SMN1*. When present in an Ashkenazi Jewish or Asian individual with two copies of *SMN1*, c.*3+80T>G is likely indicative of a silent (2+0) carrier. In individuals with two copies of *SMN1* with African American, Hispanic or Caucasian ancestry, the presence or absence of c.*3+80T>G significantly increases or decreases, respectively, the likelihood of being a silent 2+0 silent carrier.

MLPA for Gaucher disease (*GBA*), cystic fibrosis (*CFTR*), and non-syndromic hearing loss (*GJB2/GJB6*) will only be performed if indicated for confirmation of detected CNVs. If *GBA* analysis was performed, the copy numbers of exons 1, 3, 4, and 6 - 10 of the *GBA* gene (of 11 exons total) were analyzed. If *CFTR* analysis was performed, the copy numbers of all 27 *CFTR* exons were analyzed. If *GJB2/GJB6* analysis was performed, the copy number of the two *GJB2* exons were analyzed, as well as the presence or absence of the two upstream deletions of the *GJB2* regulatory region, del(*GJB6*-D13S1830) and del(*GJB6*-D13S1854).

Next Generation Sequencing (NGS) (Analytical Detection Rate >95%)

NGS was performed on a panel of genes for the purpose of identifying pathogenic or likely pathogenic variants.

Agilent SureSelectTMXT Low Input technology was used with a custom capture library to target the exonic regions and intron/exon splice junctions of the relevant genes, as well as a number of UTR, intronic or promoter regions that contain previously reported mutations. Libraries were pooled and sequenced on the Illumina NovaSeq 9000 platform, using paired-end 100 bp reads. The sequencing data was analyzed using a custom bioinformatics algorithm designed and validated in house.

The coding exons and splice junctions of the known protein-coding RefSeq genes were assessed for the average depth of coverage (minimum of 20X) and data quality threshold values. Most exons not meeting a minimum of >20X read depth across the exon are further analyzed by Sanger sequencing. Please note that several genomic regions present difficulties in mapping or obtaining read depth >20X. These regions, which are described below, will not be reflexed to Sanger sequencing if the mapping quality or coverage is poor. Any variants identified during testing in these regions are confirmed by a second method and reported if determined to be pathogenic or likely pathogenic. However, as there





is a possibility of false negative results within these regions, detection rates and residual risks for these genes have been calculated with the presumption that variants in these exons will not be detected, unless included in the MassARRAY[®] genotyping platform.

Exceptions: ABCD1 (NM_000033.3) exons 8 and 9; ACADSB (NM_001609.3) chr10:124,810,695-124,810,707 (partial exon 9); ADA (NM_000022.2) exon 1; ADAMTS2 (NM_014244.4) exon 1; AGPS (NM_003659.3) chr2:178,257,512-178,257,649 (partial exon 1); ALDH7A1 (NM_001182.4) chr5:125,911,150-125,911,163 (partial exon 7) and chr5:125,896,807-125,896,821 (partial exon 10); ALMS1 (NM_015120.4) chr2:73,612,990-73,613,041 (partial exon 1); APOPT1 (NM_ 032374.4) chr14:104,040,437-104,040,455 (partial exon 3); CDAN1 (NM_138477.2) exon 2; CEP152 (NM_014985.3) chr15;49,061,146-49,061,165 (partial exon 14) and exon 22; CEP290 (NM_025114.3) exon 5, exon 7, chr12:88,519,017-88,519,039 (partial exon 13), chr12:88,514,049-88,514,058 (partial exon 15), chr12:88,502,837-88,502,841 (partial exon 23), chr12:88,481,551-88,481,589 (partial exon 32), chr12:88,471,605-88,471,700 (partial exon 40); CFTR (NM_000492.3) exon 10; COL4A4 (NM_000092.4) chr2:227,942,604-227,942,619 (partial exon 25); COX10 (NM_001303.3) exon 6; CYP11B1 (NM_000497.3) exons 3-7; CYP11B2 (NM_000498.3) exons 3-7; DNAI2 (NM_023036.4) chr17:72,308,136-72,308,147 (partial exon 12); DOK7 (NM_173660.4) chr4:3,465,131-3,465,161 (partial exon 1) and exon 2; DUOX2 (NM_014080.4) exons 6-8; EIF2AK3 (NM_004836.5 exon 8; EVC (NM_153717.2) exon 1; F5 (NM_000130.4) chr1:169,551,662-169,551,679 (partial exon 2); FH (NM_000143.3) exon 1; GAMT (NM_000156.5 exon 1; GLDC (NM_000170.2) exon 1; GNPTAB (NM_024312.4) chr17;4,837,000-4,837,400 (partial exon 2); GNPTG (NM_032520.4) exon 1; GHR (NM_000163,4) exon 3; GYS2 (NM_021957,3) chr12:21,699,370-21,699,409 (partial exon 12); HGSNAT (NM_152419,2) exon 1; IDS (NM_000202.6 exon 3; ITGB4 (NM_000213.4) chr17:73,749,976-73,750,060 (partial exon 33); JAK3 (NM_000215.3) chr19:17,950,462-17,950,483 (partial exon 10); LIFR (NM_002310.5 exon 19; LMBRD1 (NM_018368.3) chr6:70,459,226-70,459,257 (partial exon 5), chr6:70,447,828-70,447,836 (partial exon 7) and exon 12; LYST (NM_000081.3) chr1:235,944,158-235,944,176 (partial exon 16) and chr1:235,875,350-235,875,362 (partial exon 43); MLYCD (NM_012213.2) chr16:83,933,242-83,933,282 (partial exon 1); MTR (NM_000254.2) chr1 237,024,418-237,024,439 (partial exon 20) and chr1:237,038,019-237,038,029 (partial exon 24); NBEAL2 (NM_015175.2) chr3 47,021,385-47,021,407 (partial exon 1); NEB (NM_001271208.1 exons 82-105; NPC1 (NM_000271.4) chr18:21,123,519-21,123,538 (partial exon 14); NPHP1 (NM_000272.3) chr2:110,937,251-110,937,263 (partial exon 3); OCRL (NM_000276.3) chrX:128,674,450-128,674,460 (partial exon 1); PHKB (NM_000293.2) exon 1 and chr16:47,732,498-47,732,504 (partial exon 30); PIGN (NM_176787.4) chr18:59,815,547-59,815,576 (partial exon 8); PIP5K1C (NM_012398.2) exon 1 and chr19:3637602-3637616 (partial exon 17); POU1F1 (NM_000306.3) exon 5; PTPRC (NM_002838.4) exons 11 and 23; PUS1 (NM_025215.5 chr12:132,414,446-132,414,532 (partial exon 2); RPGRIP1L (NM_015272.2) exon 23; SGSH (NM_000199.3) chr17;78.194,022-78.194,072 (partial exon 1); SLC6A8 (NM_005629.3) exons 3 and 4; ST3GAL5 (NM_003896.3) exon 1; SURF1 (NM_003172.3) chrg:136,223,269-136,223,307 (partial exon 1); TRPM6 (NM_017662.4) chrg:77,362,800-77,362,811 (partial exon 31); TSEN54 (NM_207346.2) exon 1; TYR (NM_000372.4) exon 5; VWF (NM_000552.3) exons 24-26, chr12:6,125,675-6,125,684 (partial exon 30), chr12:6,121,244-6,121,265 (partial exon 33), and exon 34.

This test will detect variants within the exons and the intron-exon boundaries of the target regions. Variants outside these regions may not be detected, including, but not limited to, UTRs, promoters, and deep intronic areas, or regions that fall into the Exceptions mentioned above. This technology may not detect all small insertion/deletions and is not diagnostic for repeat expansions and structural genomic variation. In addition, a mutation(s) in a gene not included on the panel could be present in this patient.

Variant interpretation and classification was performed based on the American College of Medical Genetics Standards and Guidelines for the Interpretation of Sequence Variants (Richards et al. 2015). All potentially pathogenic variants may be confirmed by either a specific genotyping assay or Sanger sequencing, if indicated. Any benign variants, likely benign variants or variants of uncertain significance identified during this analysis will not be reported.

Next Generation Sequencing for SMN1

Exonic regions and intron/exon splice junctions of *SMN1* and *SMN2* were captured, sequenced, and analyzed as described above. Any variants located within exons 2a-7 and classified as pathogenic or likely pathogenic were confirmed to be in either *SMN1* or *SMN2* using gene-specific long-range PCR analysis followed by Sanger sequencing. Variants located in exon 1 cannot be accurately assigned to either *SMN1* or *SMN2* using our current methodology, and so these variants are considered to be of uncertain significance and are not reported.

Copy Number Variant Analysis (Analytical Detection Rate >95%)


Large duplications and deletions were called from the relative read depths on an exon-by-exon basis using a custom exome hidden Markov model (XHMM) algorithm. Deletions or duplications determined to be pathogenic or likely pathogenic were confirmed by either a custom arrayCGH platform, quantitative PCR, or MLPA (depending on CNV size and gene content). While this algorithm is designed to pick up deletions and duplications of 2 or more exons in length, potentially pathogenic single-exon CNVs will be confirmed and reported, if detected.

Exon Array (Confirmation method) (Accuracy >99%)

The customized oligonucleotide microarray (Oxford Gene Technology) is a highly-targeted exon-focused array capable of detecting medically relevant microdeletions and microduplications at a much higher resolution than traditional aCGH methods. Each array matrix has approximately 180,000 60-mer oligonucleotide probes that cover the entire genome. This platform is designed based on human genome NCBI Build 37 (hg19) and the CGH probes are enriched to target the exonic regions of the genes in this panel.

Quantitative PCR (Confirmation method) (Accuracy >99%)





The relative quntification PCR is utilized on a Roche Universal Library Probe (UPL) system, which relates the PCR signal of the target region in one group to another. To test for genomic imbalances, both sample DNA and reference DNA is amplified with primer/probe sets that specific to the target region and a control region with known genomic copy number. Relative genomic copy numbers are calculated based on the standard $\Delta\Delta$ Ct formula.

Long-Range PCR (Analytical Detection Rate >99%)

Long-range PCR was performed to generate locus-specific amplicons for *CYP21A2*, *HBA1* and *HBA2* and *GBA*. The PCR products were then prepared for short-read NGS sequencing and sequenced. Sequenced reads were mapped back to the original genomic locus and run through the bioinformatics pipeline. If indicated, copy number from MLPA was correlated with the sequencing output to analyze the results. For *CYP21A2*, a certain percentage of healthy individuals carry a duplication of the *CYP21A2* gene, which has no clinical consequences. In cases where two copies of a gene are located on the same chromosome in tandem, only the second copy will be amplified and assessed for potentially pathogenic variants, due to size limitations of the PCR reaction. However, because these alleles contain at least two copies of the *CYP21A2* gene in tandem, it is expected that this patient has at least one functional gene in the tandem allele and this patient is therefore less likely to be a carrier. When an individual carries both a duplication allele and a pathogenic variant, or multiple pathogenic variants, the current analysis may not be able to determine the phase (cis/trans configuration) of the *CYP21A2* alleles identified. Family studies may be required in certain scenarios where phasing is required to determine the carrier status.

Residual Risk Calculations

Carrier frequencies and detection rates for each ethnicity were calculated through the combination of internal curations of >30,000 variants and genomic frequency data from >138,000 individuals across seven ethnic groups in the gnomAD database. Additional variants in HGMD and novel deleterious variants were also incorporated into the calculation. Residual risk values are calculated using a Bayesian analysis combining the *a priori* risk of being a pathogenic mutation carrier (carrier frequency) and the detection rate. They are provided only as a guide for assessing approximate risk given a negative result, and values will vary based on the exact ethnic background of an individual. This report does not represent medical advice but should be interpreted by a genetic counselor, medical geneticist or physician skilled in genetic result interpretation and the relevant medical literature.

Personalized Residual Risk Calculations

Agilent SureSelectTMXT Low-Input technology was utilized in order to create whole-genome libraries for each patient sample. Libraries were then pooled and sequenced on the Illumina NovaSeq platform. Each sequencing lane was multiplexed to achieve 0.4-2x genome coverage, using paired-end 100 bp reads. The sequencing data underwent ancestral analysis using a customized, licensed bioinformatics algorithm that was validated in house. Identified sub-ethnic groupings were binned into one of 7 continental-level groups (African, East Asian, South Asian, Non-Finnish European, Finnish, Native American, and Ashkenazi Jewish) or, for those ethnicities that matched poorly to the continental-level groups, an 8th "unassigned" group, which were then used to select residual risk values for each gene. For individuals belonging to multiple high-level ethnic groupings, a weighting strategy was used to select the most appropriate residual risk. For genes that had insufficient data to calculate ethnic-specific residual risk values, or for sub-ethnic groupings that fell into the "unassigned" group, a "worldwide" residual risk was used. This "worldwide" residual risk was calculated using data from all available continental-level groups.

Sanger Sequencing (Confirmation method) (Accuracy >99%)

Sanger sequencing, as indicated, was performed using BigDye Terminator chemistry with the ABI 3730 DNA analyzer with target specific amplicons. It also may be used to supplement specific guaranteed target regions that fail NGS sequencing due to poor quality or low depth of coverage (<20 reads) or as a confirmatory method for NGS positive results. False negative results may occur if rare variants interfere with amplification or annealing.

Please note these tests were developed and their performance characteristics were determined by Sema4 Opco, Inc. They have not been cleared or approved by the FDA. These analyses generally provide highly accurate information regarding the patient's carrier or affected status. Despite this high level of accuracy, it should be kept in mind that there are many potential sources of diagnostic error, including misidentification of samples, polymorphisms, or other rare genetic variants that interfere with analysis. Families should understand that rare diagnostic errors may occur for these reasons.

SELECTED REFERENCES

Carrier Screening

Grody W et al. ACMG position statement on prenatal/preconception expanded carrier screening. Genet Med. 2013 15:482-3.

Fragile X syndrome:

Chen L et al. An information-rich CGG repeat primed PCR that detects the full range of Fragile X expanded alleles and minimizes the need for Southern blot analysis. *J Mol Diag* 2010 12:589-600.





Spinal Muscular Atrophy:

Luo M et al. An Ashkenazi Jewish SMN1 haplotype specific to duplication alleles improves pan-ethnic carrier screening for spinal muscular atrophy. *Genet Med.* 2014 16:149-56.

Ashkenazi Jewish Disorders:

Scott SA et al. Experience with carrier screening and prenatal diagnosis for sixteen Ashkenazi Jewish Genetic Diseases. *Hum. Mutat.* 2010 31:1-11.

Duchenne Muscular Dystrophy:

Flanigan KM et al. Mutational spectrum of DMD mutations in dystrophinopathy patients: application of modern diagnostic techniques to a large cohort. *Hum Mutat*: 2009 30:1657-66.

Variant Classification:

Richards S et al. Standards and guidelines for the interpretation of sequence variants: a joint consensus recommendation of the American College of Medical Genetics and Genomics and the Association for Molecular Pathology. *Genet Med.* 2015 May;17(5):405-24 Additional disease-specific references available upon request.





Report Status: Final

6486, DONOR

Lab:EZ

Patient Information	Specimen Information	Client Information
6486, DONOR DOB: AGE: Gender: M Phone: NG Patient ID:	Specimen: Requisition: Lab Ref #: Collected: 08/08/2022 Received: 08/09/2022 / 20:53 EDT Reported: 08/18/2022 / 13:00 EDT	Client #: 48041578 NYNJMAIL GENOMICS, SEMA4 SEMA4 62 SOUTHFIELD AVE STAMFORD, CT 06902-7229

Ward: FFAXCB

Cytogenetic Report

CHROMOSOME ANALYSIS, BLOOD - 14596

CHROMOSOME ANALYSIS, BLOOD

Order ID:
Specimen Type:
Blood

Clinical Indication: Donor of other specified organs or

RESULT:

NORMAL MALE KARYOTYPE

INTERPRETATION:

Chromosome analysis revealed normal G-band patterns within the limits of standard cytogenetic analysis.

Please expect the results of any other concurrent study in a separate report.

NOMENCLATURE:

46,XY

ASSAY INFORMATION:

Method: G-Band (Digital Analysis: MetaSyst

Cells Counted: 20
Band Level: 450
Cells Analyzed: 5
Cells Karyotyped: 5

This test does not address genetic disorders that cannot be detected by standard cytogenetic methods or rare events such as low level mosaicism or subtle rearrangements.

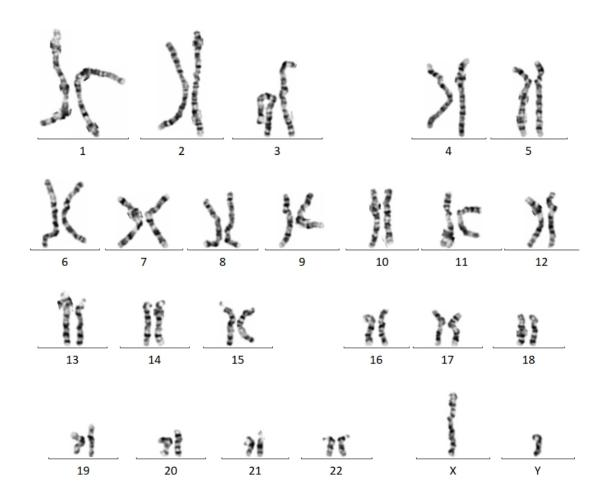
Lakshmi J. Nemana, Ph.D., FACMG

Electronic Signature: 8/18/2022 11:53 AM





Patient Information	Specimen Information	Client Information	
6486, DONOR	Specimen:	Client #: 48041578	
0400, DONOK	Collected: 08/08/2022	GENOMICS, SEMA4	
DOB: AGE:	Received: 08/09/2022 / 20:53 EDT		
Gender: M	Reported: 08/18/2022 / 13:00 EDT		
Patient ID:			



PERFORMING SITE:

EZ QUEST DIAGNOSTICS/NICHOLS SJC, 33608 ORTEGA HWY, SAN JUAN CAPISTRANO, CA 92675-2042 Laboratory Director: IRINA MARAMICA,MD,PHD,MBA, CLIA: 05D0643352





Report Status: Final 6486, DONOR

Patient Information	Specimen Information	Client Information
6486, DONOR	Specimen: Requisition:	Client #: 48041578 NYNJMAIL GENOMICS, SEMA4
DOB: AGE: Gender: M	Lab Ref #: Collected: 08/08/2022	SEMA4 62 SOUTHFIELD AVE
Phone: NG Patient ID:	Received: 08/09/2022 / 20:23 EDT Reported: 08/11/2022 / 16:46 EDT	STAMFORD, CT 06902-7229

Ward: FFAXCB				
Test Name	In Range	Out Of Range	Reference Range	Lab
HEMOGLOBINOPATHY EVALUATION				
RED BLOOD CELL COUNT	4.76		4.20-5.80 Million/uL	Z99
HEMOGLOBIN	14.9		13.2-17.1 g/dL	
HEMATOCRIT	46.2		38.5-50.0 %	
MCV	97.1		80.0-100.0 fL	
MCH	31.3		27.0-33.0 pg	
RDW	12.2		11.0-15.0 %	
HEMOGLOBIN A	97.5		>96.0 %	Z99
HEMOGLOBIN F	<1.0		<2.0 %	
HEMOGLOBIN A2 (QUANT)	2.5		2.2-3.2 %	
INTERPRETATION	*			
Normal phenotype.				

PERFORMING SITE:

Z99 QUEST DIAGNOSTICS CLIFTON, 1 INSIGHTS DRIVE, CLIFTON, NJ 07012-2355 Laboratory Director: SHELLA K MONGIA,MD, CLIA: 31D0696246